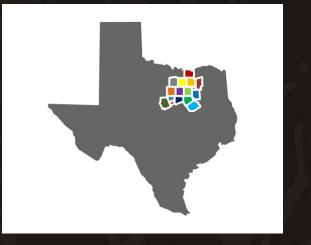
# Behavioral Health Community Needs Assessment



# Presented By The North Texas Community Health Collaborative (CHC)



Contact: Dr. Sushma Sharma ssharma@dfwhcfoundation.org

#### **BH– CHNA Committee**

Brad	Walsh (Chair)
Tyson	Bain
Sue	Pickens
Ashleigh	Kinney
Rebecca	Deisler
Jeanne	Nightingale
des Anges	Cruser
Jessica	Galleshaw
Catherine	Oliveros
Dawn	Zieger
Tammy	Mahan
Jennifer	Sublett
Sushma	Sharma (Facilitator)
Jordania	Lilly (Admin)
Furong	Li (Intern)
Alexander	Fernandez (Intern)

Parkland Health System **BSW Health System Community Representative** Texas Scottish Rite Hospital The UT South Western Children's Health **RHP18 United Way Dallas Texas Health Resources** JPS Health System and RHP10 Life Path System **Medical City DFWHC** Foundation **DFWHC** Foundation **UNT Health Science UNT Health Science** 



## **Behavioral Health Community Needs Assessment**

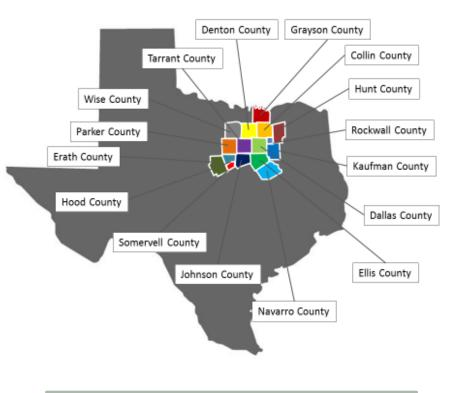
## An Assessment of 16 North Texas Counties

Collin, Dallas, Denton, Ellis, Erath,

Grayson, Hood, Hunt, Johnson,

Kaufman, Navarro, Parker, Rockwall,

Somervell, Tarrant & Wise



Total Population: 6,081,825 Area: 12,246.8 Sq. Mile



**Introduction:** Overview of CHC, Background & Purpose of BH-CHNA, Geographic Area and Community Characteristics & Assessment Overview

Methods: Report Development Process & Data Sources

#### Data Analysis:

- Regional findings
- 1-16 Counties (16 sections)
- Community Characteristics
- Clinical Data
- Special populations (Homeless, Jails, Refugee, Sexual assaults and abuse, Suicidal Ideation)
- Providers and Patient Survey results.

#### **Key Findings**

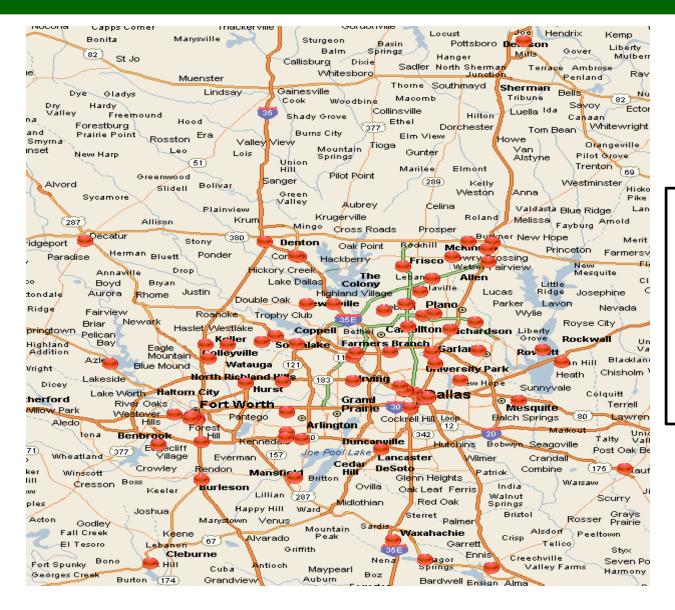
#### **Recommendation's for Strategic Priorities**



- DFWHCF Data Warehouse (86 North Texas Hospitals)
- Hospital Tracking Database (HS15DIR.dbf)
- The Department of State Health Services (DSHS)
- Merritt Hawkin's Physician Workforce Survey Report
- The United States Census Bureau
- County Health Ranking and Roadmaps
- Healthy North Texas (<u>www.healthyntexas.org</u>)
- The Hogg Foundation Reports
- MHMR Services, Metrocare services, NTBHA, Life Path Systems, RHP9, RHP18, RHP10
- Meadows Mental Health Policy Institute



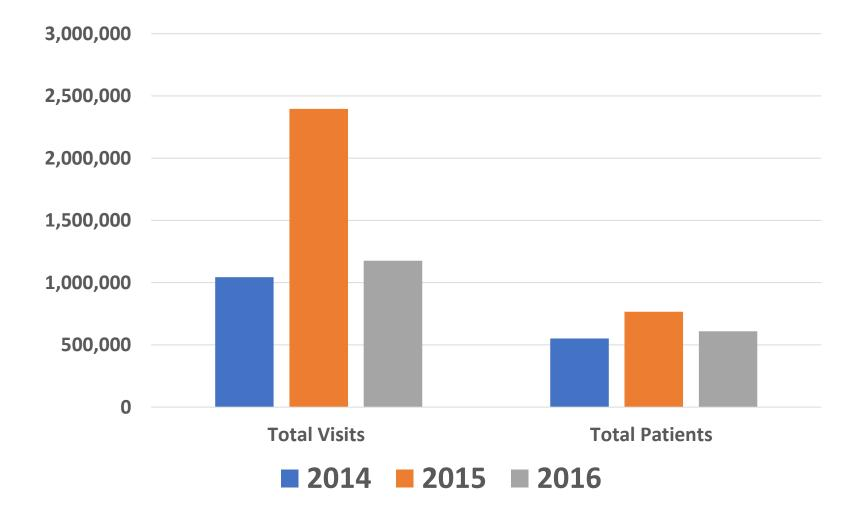
#### **About DFWHCF Data Warehouse**



DFWHCF Data Warehouse Contains Comprehensive Hospital Visit Data from 86 Partner Hospitals



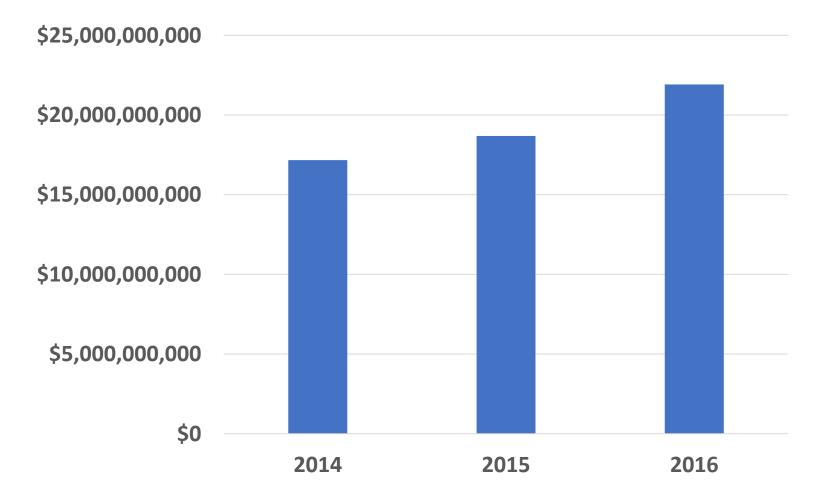
#### **Total Hospital Visits and No. of Patients in 2016**





### **Charges Filed by Hospitals in 2016**

### **Visits with Behavioral Health Diagnosis**





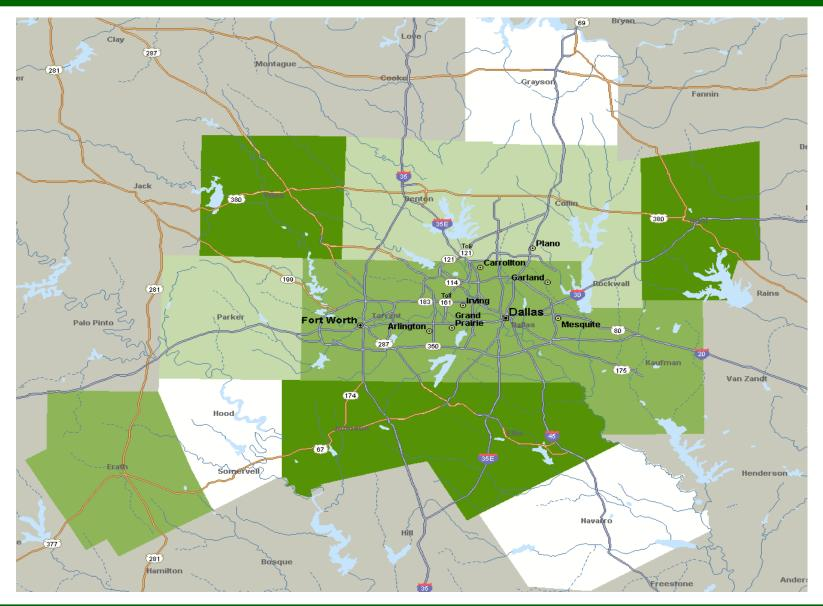
www.dfwhcfoundation.org

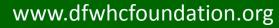
### **BH Related Hospital Visits in 2016**

County	Square Miles per 1,000 Population	Total Visits (Mental Health and Substance Misuse )	Adjusted Rate
Erath	27.12	7,319	<mark>0.18</mark>
Navarro	19.33	3,658	0.07
Ellis	5.24	34,620	<mark>0.19</mark>
Grayson	7.27	5,201	0.04
Wise	13.33	15,438	<mark>0.23</mark>
Parker	6.42	16,908	0.12
Denton	1.07	91,717	0.11
Dallas	0.35	427,157	<mark>0.17</mark>
Tarrant	0.43	365,763	<mark>0.18</mark>
Collin	0.85	102,393	0.10
Hunt	8.85	20,772	<mark>0.22</mark>
Kaufman	6.06	19,891	0.15
Johnson	4.23	47,528	<mark>0.28</mark>
Hood	7.36	4,474	0.08
Somervell	19.33	618	0.06
Rockwall	1.28	12,322	0.12



## BH Hospital Visits by County (adjusted rate)





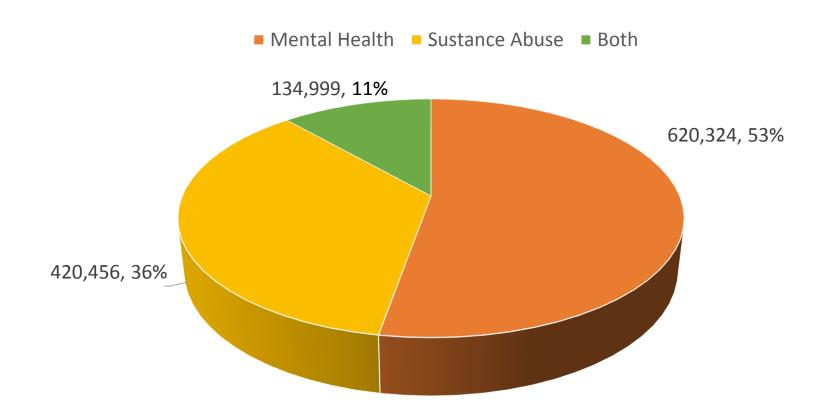


#### Mental Health and Substance Misuse Visits Intersection

	Mental Health	Substance Misuse	Mental Health and Substance	
County	Visits	Visits	Misuse Visits Intersection	Total Visits
Erath	3,663	2,988	668	7,319
Navarro	2,127	1,119	412	3,658
Ellis	20,167	11,259	3,194	34,620
Grayson	3,036	1,644	521	5,201
Wise	7,682	5,972	1,784	15,438
Parker	8,825	6,468	1,615	16,908
Denton	50,432	33,466	7,819	91,717
Dallas	216,974	157,028	53,155	427,157
Tarrant	188,767	130,891	46,105	365,763
Collin	62,833	30,012	9,548	102,393
Hunt	9,607	9,110	2,055	20,772
Kaufman	10,755	7,269	1,867	19,891
Johnson	24,275	18,568	4,685	47,528
Hood	2,793	1,244	437	4,474
Somervell	355	181	82	618
Rockwall	8,530	2,740	1,052	12,322



#### **Mental Health and Substance Misuse Visits Intersection**



**Behavior Health Visits in 16 Counties 2016** 

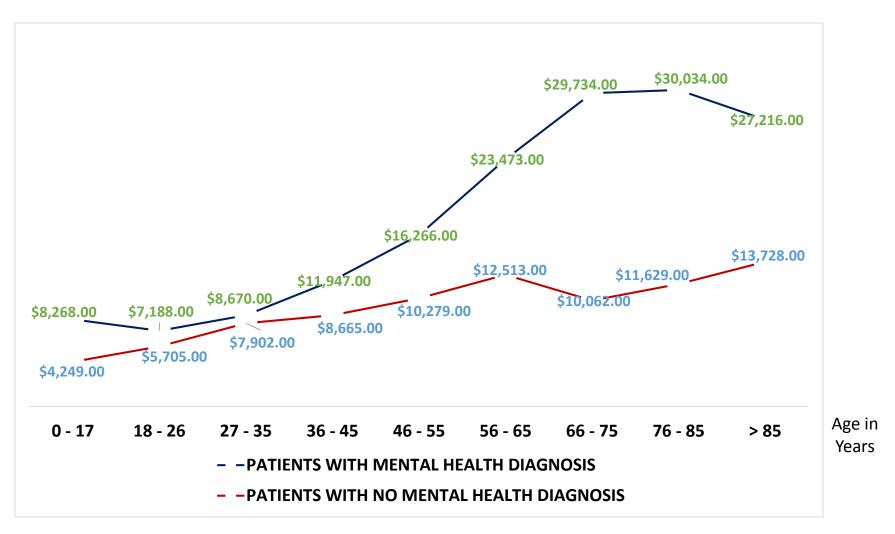


#### **Emergency Department Visits By BH Patients (2016)**

Hospital System	Cases	Cases % (of total)
	225,775	100%
Medical City Healthcare	63,239	28%
Texas Health Resources	37,784	17%
Tarrant County Hospital District	35,892	16%
Parkland Health & Hospital System	25,028	11%
Baylor Scott & White Health	24,663	11%
Methodist Health System	11,901	5%
Baylor Scott & White (Tenet)	4,928	2%
Childrens' Medical Center of Dallas	4,784	2%
Cook Children's' Health Care System	4,743	2%
Hunt Memorial Hospital District	2,461	1%
Essent Healthcare	2,184	1%
UTSW Medical Center University		
Hospitals	1,992	1%
Texas Health Partners	1,822	1%
Wise Regional Health System	1,530	1%
Dallas Regional Medical Center	1,017	0%
Universal Health Services	834	0%
Province Healthcare	654	0%
WNJ Regional Health System	188	0%

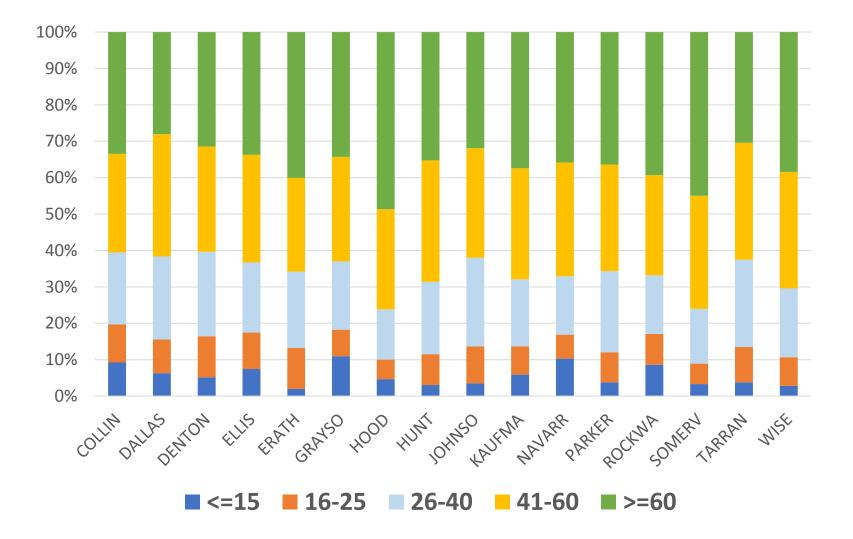


#### Patients with BH vs No BH Diagnosis (2016)





#### Age Distribution of BH Patients (2016)





#### Pediatric vs Adult BH Visits in North Texas

County	<b>C</b> οι	int	Perce	nt
County	<=12	>12	<=12	>12
Collin	6,916	95,477	<mark>6.75</mark>	93.25
Dallas	20,422	406,735	<mark>4.78</mark>	95.22
Denton	3,301	88,416	3.60	96.40
Ellis	1,970	32,650	<mark>5.69</mark>	94.31
Erath	107	7,212	1.46	98.54
Grayson	389	4,812	<mark>7.48</mark>	92.52
Hood	159	4,315	3.55	96.45
Hunt	449	20,323	2.16	97.84
Johnson	1,164	46,364	2.45	97.55
Kaufman	815	19,076	4.10	95.90
Navarro	288	3,370	<mark>7.87</mark>	92.13
Parker	451	16,457	2.67	97.33
Rockwall	816	11,506	<mark>6.62</mark>	93.38
Somervell	18	600	2.91	97.09
Tarrant	9,477	356,286	2.59	97.41
Wise	282	15,156	1.83	98.17



## **Gender Distribution of BH Hospital Visits and Patients**

		Visits	Patients			
COUNTIES	F%	M%	X%	F%	M%	X%
COLLIN	48.93	40.97	10.09	49.44	41.14	9.42
DALLAS	44.67	39.63	15.71	45.78	40.50	13.71
DENTON	51.80	40.08	8.12	50.38	41.75	7.87
ELLIS	52.10	40.72	7.18	50.51	42.55	6.93
ERATH	51.29	43.49	5.22	49.20	45.35	5.45
GRAYSON	49.26	43.68	7.04	49.58	43.39	7.02
HOOD	47.92	44.23	7.85	47.35	44.68	7.97
HUNT	52.17	40.28	7.54	50.68	42.37	6.95
JOHNSON	54.08	38.51	7.41	52.37	41.99	5.63
KAUFMAN	50.59	40.85	8.56	50.40	41.12	8.48
NAVARRO	47.68	42.56	9.76	47.47	44.09	8.45
PARKER	50.80	42.39	6.79	48.88	44.46	6.63
ROCKWALL	52.99	38.95	8.06	52.36	39.45	8.19
SOMERVELL	48.54	42.07	9.39	46.75	44.00	9.25
TARRANT	50.82	38.30	10.87	49.91	40.24	9.84
WISE	49.99	44.73	5.28	50.18	44.82	5.00



## Race Distribution of BH Visits (%)

			Race (%)		
County	White Black		Other	American Indian	Asian
Collin	72.5	11.6	12.7	0.2	3.1
Dallas	52.3	34.6	11.3	0.2	1.6
Denton	91.4	2.9	4.9	0.2	0.6
Ellis	78.5	12.9	8.4	0.1	0.1
Erath	71.2	10.1	16.4	0.1	2.1
Grayson	65.5	11.8	22.3	0.2	0.2
Hood	90.5	1.2	7.6	0.3	0.4
Hunt	76.0	10.2	13.1	0.1	0.6
Johnson	88.5	1.3	10.0	0.0	0.2
Kaufman	58.7	14.2	26.8	0.2	0.2
Navarro	83.4	3.9	12.2	0.2	0.3
Parker	87.8	0.6	11.3	0.0	0.3
Rockwall	52.4	3.5	43.6	0.0	0.6
Somervell	85.8	0.9	13.1	0.1	0.2
Tarrant	95.1	1.7	2.4	0.1	0.8
Wise	63.2	23.0	12.1	0.2	1.6

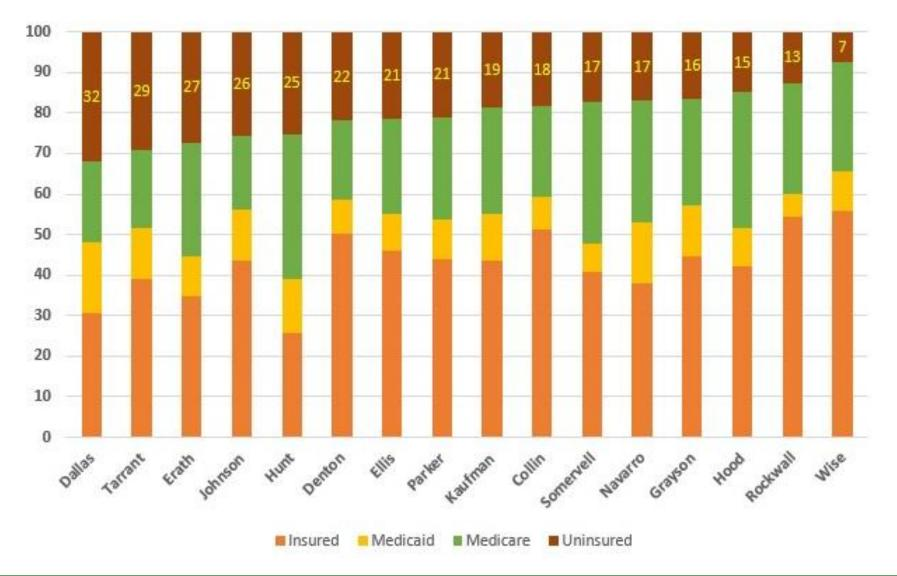


## **Ethnicity Distribution of BH Patients Visits (%)**

County	Hispanic/Latino	Non-Hispanic/Latino	Unknown Ethnicity
Collin	7.17	92.77	0.02
Dallas	<mark>17.75</mark>	82.20	0.02
Denton	6.44	93.50	0.03
Ellis	<mark>11.02</mark>	88.82	0.10
Erath	1.23	98.40	0.14
Grayson	4.67	95.21	0.04
Hood	4.05	95.13	0.78
Hunt	1.29	98.68	0.00
Johnson	3.49	96.29	0.17
Kaufman	3.85	96.07	0.03
Navarro	<mark>9.98</mark>	89.78	0.16
Parker	2.40	96.98	0.48
Rockwall	4.02	95.93	0.00
Somervell	2.91	96.28	0.49
Tarrant	<mark>10.5</mark>	89.12	0.33
Wise	5.03	94.80	0.08



#### **Payer Status of BH Patients (%)**





## **Community Health Indicators**

	Age-adjusted Death Rate due to suicide			
Counties	(deaths per 100,000 population)	Depression: Medicare Population	Frequent Mental Distress	Poor Mental Health: 14+ Days
counties	2010-2014	2015	2015	2014
Collin	10.6	17.3	8.6	10.4
Dallas	10.4	18.2	10.7	12.2
Denton	9.8	19.2	9.0	11.1
Ellis	11.2	18.9	10.0	12.7
<b>Erath</b>	<mark>15.8</mark>	<mark>17.4</mark>	<mark>11.6</mark>	<mark>11.4</mark>
Grayson	<mark>17.8</mark>	<mark>19.2</mark>	<mark>13.9</mark>	<mark>13.8</mark>
Hood	14.7	17.6	9.9	11.6
Hunt	14.9	21.5	11.2	15.2
Johnson	<mark>16.4</mark>	<mark>21.8</mark>	<mark>12.1</mark>	<mark>15.8</mark>
Kaufman	13.3	18.6	10.3	11.2
Navarro	14.6	18.6	11.7	14.1
Parker	<mark>15.8</mark>	<mark>18.8</mark>	<mark>12.7</mark>	<mark>14.8</mark>
Rockwall	12.2	17.8	9.2	13.2
Somervell	N/A	19.2	10.3	12.6
Tarrant	10.9	20.2	10.4	11.2
Wise	11.6	18.1	10.1	10.2



#### **Provider Capacity – Psychiatry & Psychology**

#### Psychiatrists (2015):

- 2,052 in state; 1,933 in 2013
- at a ratio of 13,794.4 Texans per psychiatrist;
- 12.7 % increase in 10 yr (adjusted growth)

#### **One child psychiatrist per 12,122 children** in Texas. Only 357 Psychiatry residencies in Texas including 53 Child/Adolescent

Only 325 new child psychiatrist graduates are produced

nationally each year





### **Provider Capacity – Counselors & Therapist**

#### Licensed Professional Counselors (LPC):

22,366 in state (2015);

38% increase in 10 yr (adjusted growth)

#### Marriage and Family Therapists (MFT):

3,215 in state (2015);

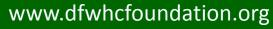
4.5% decreased in 10 yr (adjusted growth)

#### Licensed Chemical Dependency Counselors (LCDC): 9,752 in

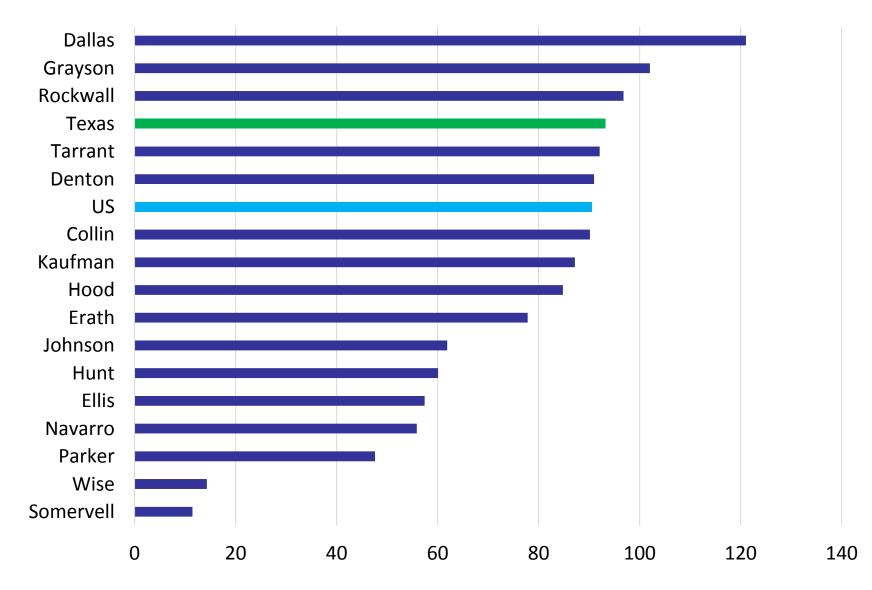
state;

48% increase in 10 yr (adjusted growth)





#### **BH Care Providers Per 100,000 Population**





www.dfwhcfoundation.org

## Non- Hospital BH Providers

	County	Providers			
	Collin	Lifepath Systems			
	Dallas	North Texas Behavioral Health Authority (NTBHA), Metrocare Services			
	Denton	MHMR Denton and UBH Denton			
	Ellis	NTBHA, Lakes Regional MHMR Center, APN Behavioral Healthcare LLC, Ellis County Psychological Services			
	Erath	Pecan Valley Mental Health Center			
	MHMR Texoma, Child & Family Guidance Center of Texoma, Lakes Regional Center, Grayson County Counseling Services				
Hood Pecan Valley Centers, Hood County Counseling Center					
	HuntNTBHA, Lakes Regional Center, Crisis Center Northeast TexasJohnsonPecan Valley Centers, Johnson County Mental Health Center				
	KaufmanNTBHA, Lakes Regional Center				
	Navarro	NTBHA, Lakes Regional Center			
	Parker	Pecan Valley Centers			
	Rockwall	NTBHA, Lakes Regional Center			
	Somervell	Pecan Valley Centers			
	Tarrant	MHMR Tarrant County, Mental Health Connection, Challenge of Tarrant County			
	Wise	Helen Farabee Regional MHMR Centers (Wichita Falls), Wise Regional (Behavioral) Health			
DFWH0 FOUND		www.dfwhcfoundat			

25

### **Hospital Psych Bed Capacity**

County	Total Psych Care Bed	Number of Psych Hospitals	Number of Acute Hospitals with Psych Care Beds
Collin	197	3	3
Dallas	686	5	7
Denton	178	1	1
Ellis	<mark>0</mark>	<mark>0</mark>	<mark>0</mark>
Erath	<mark>0</mark>	<mark>0</mark>	<mark>0</mark>
Grayson	80	0	2
Hood	<mark>0</mark>	<mark>0</mark>	<mark>0</mark>
Hunt	70	1	1
Johnson	<mark>0</mark>	<mark>0</mark>	<mark>0</mark>
Kaufman	288	1	0
Navarro	0	0	0
Parker	12	0	1
Rockwall	<mark>0</mark>	<mark>0</mark>	<mark>0</mark>
Somervell	<mark>0</mark>	<mark>0</mark>	<mark>0</mark>
Tarrant	536	5	5
Wise	20	0	1
Total	2,067	16	21



## Providers Survey requesting provider input in 16 counties in four

#### areas:

- Mental Health First Aid training
- Use of Trauma-Informed Care models
- Use of a model called SBIRT (Screening, Brief Intervention, Referral to Treatment)
- Overall community capacity for meeting local demands for substance use and mental health treatment.

#### **Consumer Survey: Adults and Youth**

- Access
- Quality and Appropriateness of Services
- Participation in Treatment Planning and Outcomes
- General Satisfaction
- Functioning and Social Connectedness



## **Key Findings from this Needs Assessment**

- Nearly 1.2 M (1,175,779) BH related hospital visits (one or more BH diagnosis code) by 609,570 patients in 2016.
- 53% visits had mental health diagnosis, 36% had substance misuse diagnosis and 11% had both.
- \$21.9 Billion total charges filed by hospitals in 2016.
- Johnson, Hunt, Wise and Ellis Counties had higher rates of visits than others. Grayson, Navarro, Collin, Rockwall and Ellis Counties had more pediatric (<12) visits with BH diagnosis than others.
- Dallas County had the highest number of BH visits (32%) by uninsured patients whereas Wise County had only 7% uninsured visits.



## **Key Findings from this Needs Assessment**

- More Females visited hospitals (BH diagnosis) than males in all 16 counties. More visits by 40-60 yr and 60+ age groups.
- Most of the counties have BH provider capacity below national and state average. Counties with metropolitan statistical (MSA) areas have more providers than non-MSA.
- Seven counties have 0 Psych care beds in hospitals and 10 counties have 0 Psych hospitals.
- Dallas and Tarrant Counties cover >60 % of total Psych care beds capacity in the region.
- The State of Texas is a federally designated Mental Health Professional Shortage Area (MHPSA)- DSHS



**Collaborative Community Based Efforts** - with local partners and faith-based organizations to address specific disparities associated with behavioral health.

**Capacity and Access**- Improve access to behavioral health care by integrating with primary and specialty care especially in rural areas.

**Education and Training** – Providing Mental Health First Aid training to community health workers and residents to serve as a sustainable resource in local communities.

**Care Coordination**- Organized culturally competent patient care activities and sharing of information across all patient care participants.



- Technology in Healthcare
  - Promoting Telehealth/Telepsych
  - Use of technology to improve health outcomes
  - Health Information Sharing Strategies
- Addressing Social Determinants of Behavioral Health
- Advancing BH Nursing and Allied Health Workforce
- Policy Recommendations



**Understanding** characteristics of BH patients.

**Identifying** specific disparities and subpopulations at zip codes level.

**Developing** local collaborative partnerships to address issues related to BH.

**Promoting** education and trainings like Mental Health First Aid for prevention and early detection.

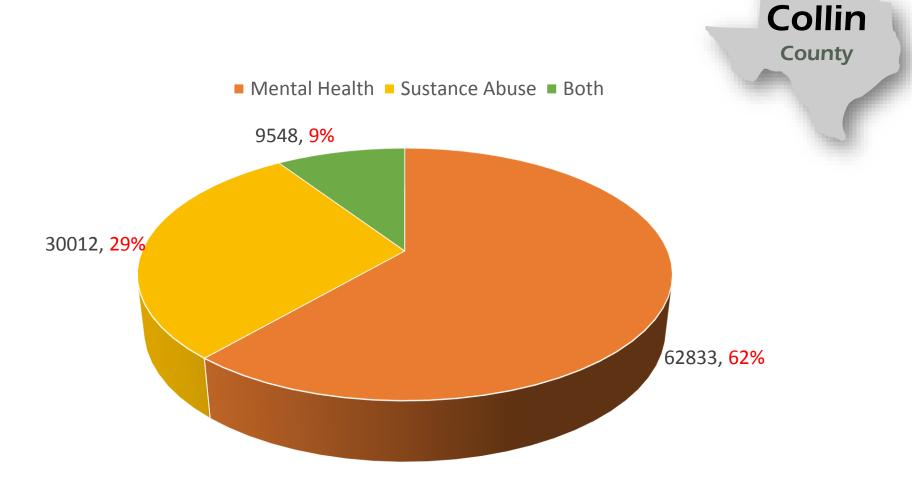
**Establishing** partnerships with other counties on common initiatives, funding sources and policy efforts.



# **Collin County**



#### **Mental Health & Substance Misuse**



Behavior Health Visits in Collin County 2016



### **Patient Characteristics**

Characteristics of Patients with Mental Health or Substance Abuse issues in Collin County 2016

48.93
40.97
10.09
73.06
26.94
84.31
11.79
0.79
0.58
1.21
0.62
0.37
0.25
0.08

Top 10 diagnosed diseases after discharge were chest pain, depressive disorder, urinary tract infection, coronary atherosclerosis of native coronary artery, nondependent alcohol abuse, unspecified drunkenness, septicemia, pneumonia, organism unspecified, headache, anxiety state, and autistic disorder.



#### www.dfwhcfoundation.org

Collin

County

Race- Ethnicity	Collin County
American Indian non- Hispanic	166
Asian non-Hispanic	3,079
Black non-Hispanic	11,814
Other non-Hispanic	9,615
UNKNOWN non-Hispanic	33
White non-Hispanic	70,281
Hispanic	7,337
Total	102,325

Collin County

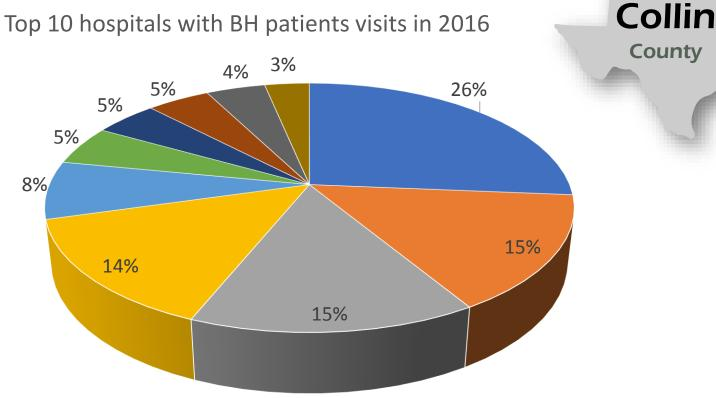


#### **Top 10 Zip Codes**

County Rank **Zip Code** Visits % Rank **Zip Code** Patients XXXXX 1 XXXXX 10,336 10.09 1 6,929 11.02 2 2 75070 8,289 8.1 75070 5,202 8.27 3 75002 6,943 6.78 3 75002 4,027 6.4 6,349 6.2 75069 3,714 5.91 4 75069 4 5 75287 5,988 5.85 5 75287 5.84 3,672 5.09 6 75023 5,392 5.27 6 75071 3,201 5.02 5.08 7 75071 5,140 7 75023 3,193 8 8 4.75 75074 4,731 4.62 75075 2,985 9 75075 4,710 4.6 9 75074 2,923 4.65 10 10 75098 4,643 4.53 75098 2,859 4.55

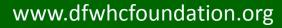


Collin



- Texas Health Presbyterian
- Baylor MedicalCenter at M
- Baylor RegionalMedical Ce
- The Heart Hospital Baylor
- Childrens MedicalCenter L

- Medical Centerof McKinney
- Medical Centerof Plano
- UTSW MedicalCenter Univer
- Centennial Medical center
- Our ChildrensHouse

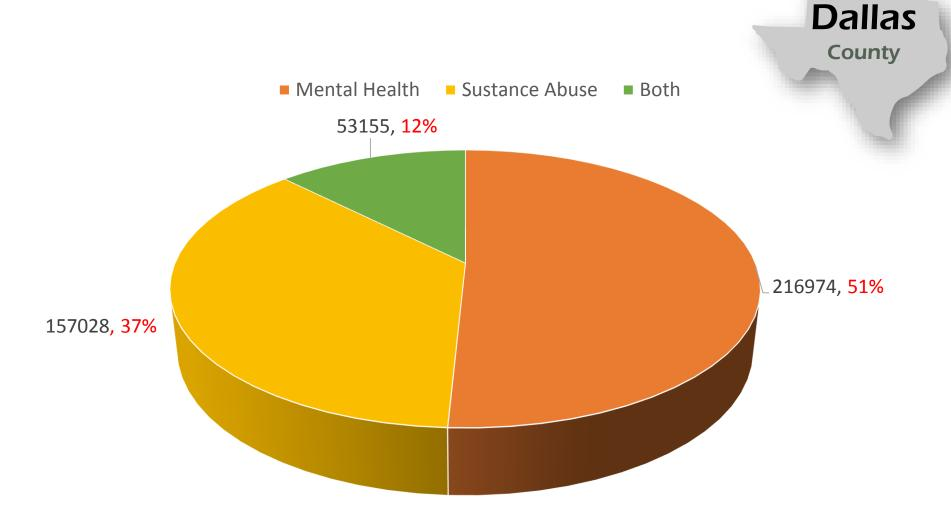




## **Dallas County**



#### Mental Health and Substance Misuse



Behavior Health Visits in Dallas County 2016



Characteristics of Patients with Mental Health or						
Substance Abuse issues in Dallas County 2016						
Total Cases (N)	427157					
Charges (Dollars; Average Charges Filed)	17953					
Gender (N, %)						
Females	50102	48.93				
Males	41955	40.97				
Х	10336	10.09				
Admission Type (N, %)						
Outpatients	74811	73.06				
Inpatients	27582	26.94				
Discharge Status (N, %)						
Discharged to Home	86331	84.31				
Discharged/Transfer	12070	11.79				
Still Patient or Expected to Return	809	0.79				
Unknown	598	0.58				
Left Against Medic	1241	1.21				
Expired	639	0.62				
Hospice - home	375	0.37				
Hospice – medical facility	253	0.25				
Admitted as an Inpatient	77	0.08				

Top 10 diagnosed diseases after discharge were chest pain, urinary tract infection, septicemia, hypertension, congestive heart failure, headache, obstructive chronic bronchitis with (acute) exacerbation, abdominal pain, depressive order, and anxiety state



**Dallas** 

#### **Race Ethnicity Crosswalk**

Race	Dallas County
American Indian non- Hispanic	644
Asian non-Hispanic	6,434
Black non-Hispanic	147,105
Other non-Hispanic	35,021
Unknown non-Hispanic	32
White non-Hispanic	161,897
Hispanic	75,833
Total	426,967



Dallas

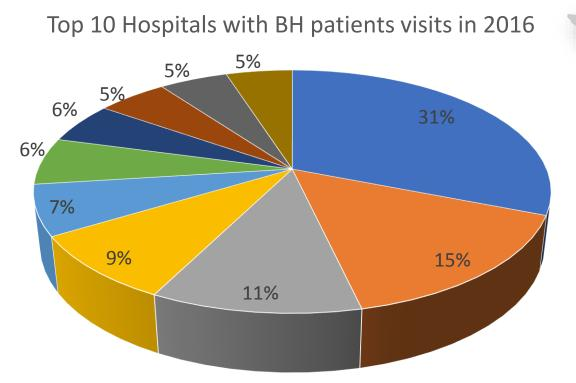
#### **Top 10 Zip Codes**

Dallas

County Rank Zip Code Visits % Rank Zip Code Patients % 1 75216 14,561 4.05 1 75216 7,845 3.77 2 75217 12,692 3.53 2 75217 7,407 3.56 3 75228 10,946 3.05 3 75228 6,357 3.06 75243 10,403 2.9 6,130 2.95 4 4 75243 5 5 75061 8,759 2.44 75052 5,304 2.55 6 75211 8,747 2.43 6 75043 5,156 2.48 7 7 75043 8,695 2.42 75040 5,064 2.43 8 75040 8,665 2.41 8 75211 5,024 2.42 9 75052 8,514 2.37 9 75061 4,943 2.38 75227 2.27 10 75241 8,479 2.36 10 4,714

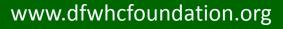


#### **Patient Migration**



- Parkland Health & Hospital
- Texas Health Presbyterian
- Baylor MedicalCenter at I
- Methodist Charlton Medical
- Green Oaks Hospital

- Baylor University Medical
- UTSW MedicalCenter Univer
- Baylor MedicalCenter at G
- Medical City Dallas
- Methodist Dallas Medical C



**Dallas** 

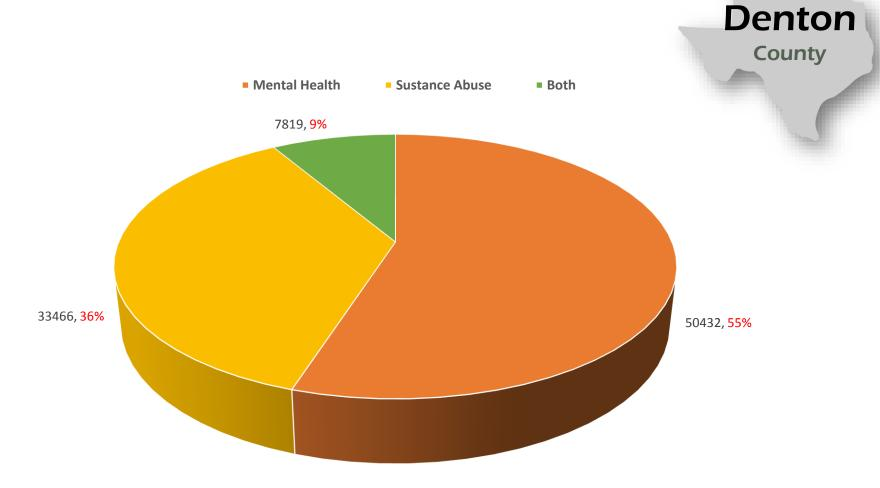
County

DFWHC FOUNDAT ON

### **Denton County**



#### **Mental Health & Substance Misuse**



**Behavior Health Patients in Denton 2016** 



#### **Patient Characteristics**

Characteristics of Patients or Substance Abuse issues in	Denton	
Total Cases (N)	91717	
Total Charges (Million Dollars)	2037	
Gender (N, %)		
Females	47507	51.80
Males	36758	40.08
X	7451	8.12
Unknown	1	0.00
Admission Type (N, %)		
Outpatients	68956	75.18
Inpatients	22761	24.82
Discharge Status (N, %)		
Discharged to Home	79115	86.26
Transferred	9374	10.22
Left Against Medic	1193	1.30
Hospice	622	0.68
Expired	537	0.59
Still Patient or Expected to Return	427	0.47
Unknown	384	0.42
Admitted as an Inpatient	65	0.07



#### Denton

Race-Ethnicity	Denton County
American Indian non-Hispanic	107
Asian non-Hispanic	1,889
Black non-Hispanic	9,242
Other non-Hispanic	11,715
UNKNOWN non-Hispanic	9
unknown non-Hispanic	
White non-Hispanic	62,790
Hispanic	5,904
Total	85,752



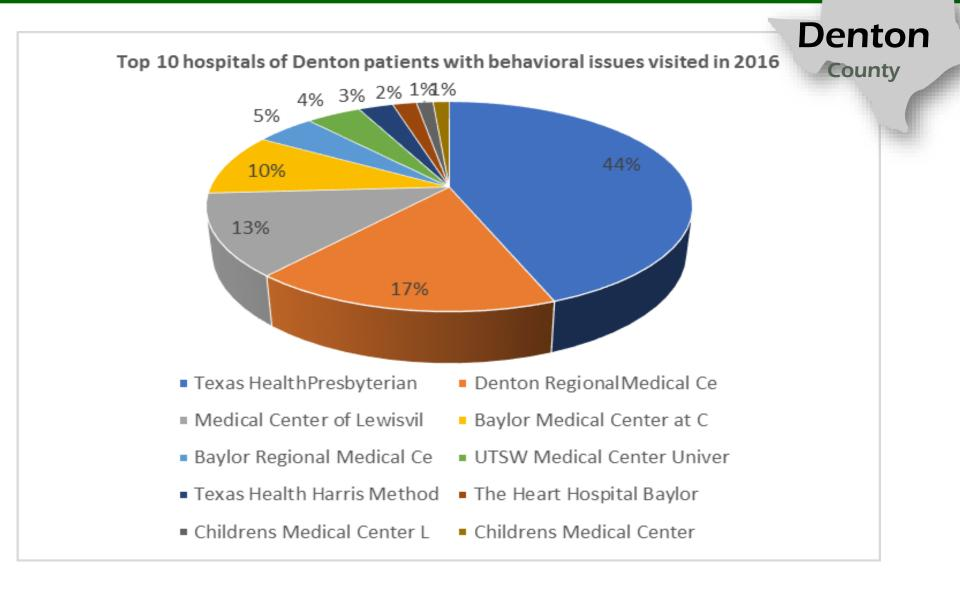
#### **Top 10 Zip Codes**

#### Denton

Rank	Zip Code	Visit	%	Rank	Zip Code	Patients	County
1	75067	8548	10.15	1	75067	5276	10.46
2	75056	6208	7.37	2	75056	3654	7.25
3	75007	5928	7.04	3	75007	3547	7.03
4	76209	4943	5.87	4	76210	3129	6.2
5	76210	4876	5.79	5	75028	2773	5.5
6	75028	4400	5.23	6	76209	2739	5.43
7	75068	4259	5.06	7	75068	2575	5.11
8	76201	4198	4.99	8	75077	2540	5.04
9	76208	4080	4.85	9	76201	2391	4.74
10	75077	4056	4.82	10	76208	2313	4.59



#### **Patient Migration**

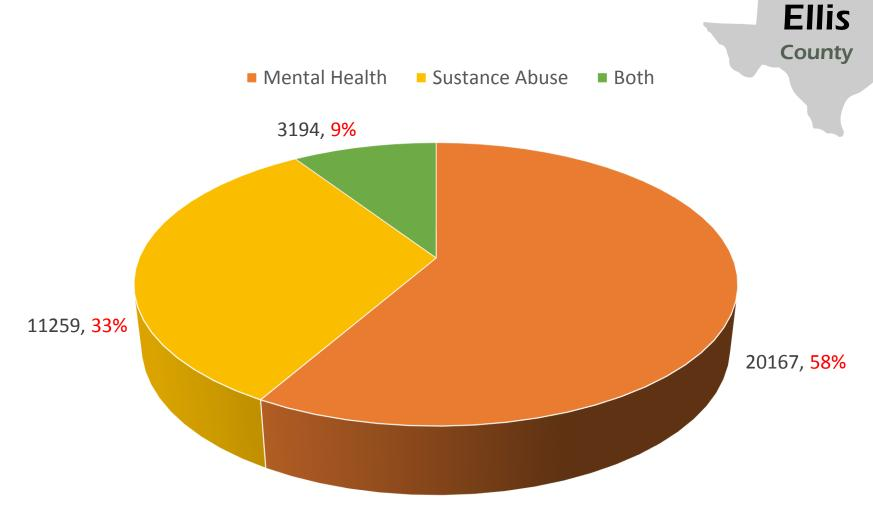




# Ellis County



#### **Mental Health & Substance Misuse**



Behavior Health Patients in Ellis 2016



#### **Patient Characteristics**

Table 1. Characteristics of Patients with Mental Healthor Substance Abuse issues in Ellis County 2016

**Total Cases (N)** 34620 Charges (Dollars; Mean, Range) 13696 Gender (N, %) **Females** 18036 52.10 Males 14097 40.72 X 2485 7.18 Unknown 0.01 2 Admission Type (N, %) 28627 82.69 **Outpatients** Inpatients 5993 17.31 Discharge Status (N, %) Discharged to Home 29931 86.46 Transferred 2924 8.45 961 2.78 Still Patient or Expected to Return Left Against Medic 367 1.06 Expired 175 0.51 Hospice 0.49 169 Unknown 75 0.22 18 0.05 Admitted as an Inpatient

Top 10 diagnosed diseases after discharge were chest pain, urinary tract infection, special screening for malignant neoplasms (colon), obstructive chronic bronchitis with (acute) exacerbation, unspecified septicemia, acute upper respiratory infections of unspecified site, headache, anxiety state, unspecified acute bronchitis, and other developmental speech or language disorder.



#### www.dfwhcfoundation.org

Ellis

Race-Ethnicity	Ellis County
American Indian non-Hispanic	55
Asian non-Hispanic	58
Black non-Hispanic	4,053
Other non-Hispanic	6,767
UNKNOWN non-Hispanic	9
unknown non-Hispanic	
White non-Hispanic	19,806
Hispanic	3,816
Total	30,784



Ellis

#### **Top 10 Zip Codes**

								County
Rank	Zip Code	Visits	%	Rank	Zip code	Patients	%	County
1	75165	10437	32.61	1	75165	5592	30.53	
2	75154	6133	19.16	2	75154	3701	20.21	
3	76065	4782	14.94	3	76065	2808	15.33	
4	75119	4743	14.82	4	75119	2792	15.24	
5	75167	1415	4.42	5	75167	818	4.47	
6	75125	1208	3.77	6	75125	702	3.83	
7	75152	1036	3.24	7	75152	585	3.19	
8	76651	986	3.08	8	76651	513	2.8	
9	76064	386	1.21	9	76064	240	1.31	
10	76670	241	0.75	10	76670	169	0.92	



www.dfwhcfoundation.org

Ellis

**E E** 

#### **Patient Migration**

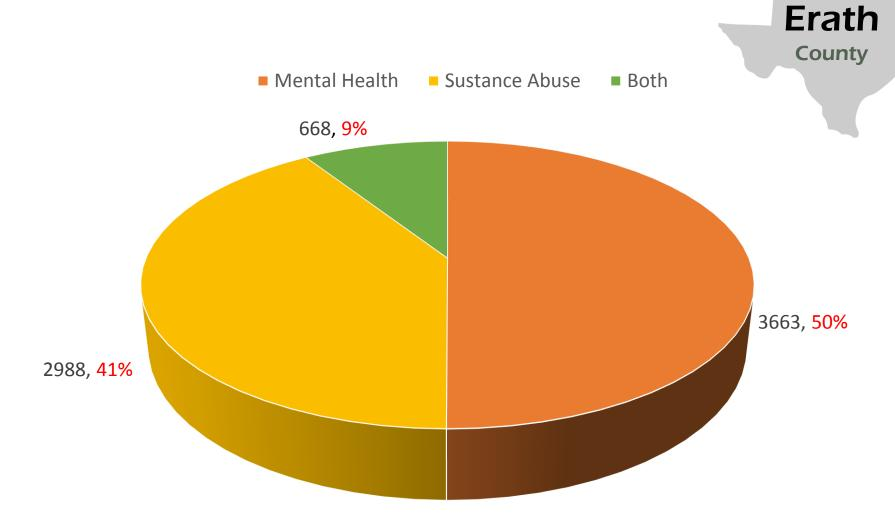
Ellis Top 10 hospitals of Ellis patients with behavioral issues visited in 2016 County 3% 3% 3% 2% 3% 4% 5% 6% 9% Baylor Medical Center at W Ennis Regional Medical Cen Baylor University Medical Methodist Mansfield Medica Methodist Charlton Medical UTSW Medical Center Univer Parkland Health & Hospital Our Childrens House Baylor Surgery Center at W Childrens Medical Center



# Erath County



#### **Mental Health & Substance Misuse**



Behavior Health Patients in Erath 2016



#### **Patient Characteristics**

Characteristics of Patients with Mental Health or Substance Abuse issues in Erath County 2016		
Total Cases (N)	7319	
Charges (Dollars; Mean, Range)	15483	
Gender (N, %)		
Females	3754	51.29
Males	3183	43.49
X	382	5.22
Admission Type (N, %)		
Outpatients	5743	78.47
Inpatients	1576	21.53
Discharge Status (N, %)		
Discharged to Home	6058	82.77
Transferred	1087	14.85
Left Against Medic	74	1.01
Expired	49	0.67
Hospice	43	0.59
Still Patient or Expected to Return	5	0.07
Admitted as an Inpatient	2	0.03
Unknown	1	0.01

Top 10 diagnosed diseases after discharge were chest pain, nuclear sclerosis, pneumonia (organism unspecified), acute bronchitis, obstructive chronic bronchitis with (acute) exacerbation, unspecified septicemia, nausea with vomiting, atrial fibrillation, urinary tract infection (site not specified), and congestive heart failure.



**Erath** 

#### **Race-Ethnicity Crosswalk**

Race-Ethnicity	Erath County
American Indian non-Hispanic	4
Asian non-Hispanic	58
Black non-Hispanic	122
Other non-Hispanic	80
UNKNOWN non-Hispanic	
unknown non-Hispanic	
White non-Hispanic	6,938
Hispanic	90
Total	7,202

Erath County



Erath County

Rank	Zip Code	Visits	%	Rank	Zip Code	Patients	%
1	76401	5180	75.49	1	76401	2767	74.52
2	76446	1457	21.23	2	76446	831	22.38
3	76433	214	3.12	3	76433	107	2.88
4	76465	11	0.16	4	76465	8	0.22



## **Patient Migration Erath** Top 10 hospitals of Erath with BH patients visits in 2016 County 94%

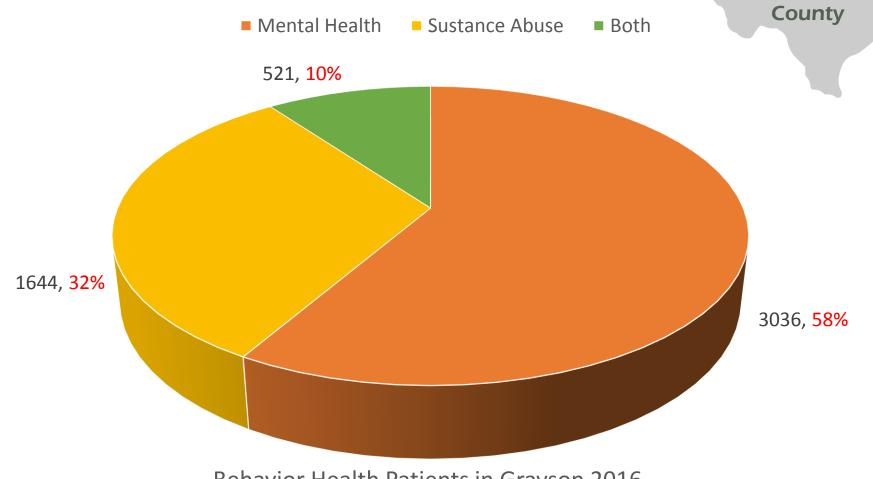
- Texas Health Harris Method
- UTSW Medical Center Univer
- Plaza Medical Center of Fo
- Texas Health Huguley Hospi
- Baylor University Medical

- Baylor All Saints Fort W
- JPS Health Network
- Cook Childrens Health Care
- Texas Health Presbyterian
- Childrens Medical Center

## Grayson County



#### **Mental Health & Substance Misuse**



Behavior Health Patients in Grayson 2016



Grayson

#### **Patient Characteristics**

Characteristics of Patients with Mental Health or Substance Abuse issues in Grayson County 2016		Grayson County
Total Cases (N)	5201	
Charges (Dollars; Mean, Range)	38329	
Gender (N, %)		
Females	2562	49.26
Males	2272	43.68
X	366	7.04
Unknown	1	0.02
Admission Type (N, %)		
Outpatients	3630	69.79
Inpatients	1571	30.21
Discharge Status (N, %)		
Discharged to Home	4410	84.79
Transferred	613	11.79
Still Patient or Expected to Return	57	1.10
Left Against Medic	48	0.92
Expired	33	0.63
Hospice	27	0.52
Unknown	11	0.21
Admitted as an Inpatient	2	0.04

Top 10 diagnosed diseases after discharge were coronary atherosclerosis of native coronary artery, chest pain, atrial fibrillation, anorexia nervosa, congestive heart failure, primary localized osteoarthrosis (lower leg), headache, urinary tract infection, syncope and collapse, and unspecified septicemia.



#### **Race – Ethnicity Crosswalk**

Race - Ethnicity	Grayson County
American Indian non-Hispanic	12
Asian non-Hispanic	12
Black non-Hispanic	198
Other non-Hispanic	539
UNKNOWN non-Hispanic	4
unknown non-Hispanic	
White non-Hispanic	4,187
Hispanic	243
Total	4,952



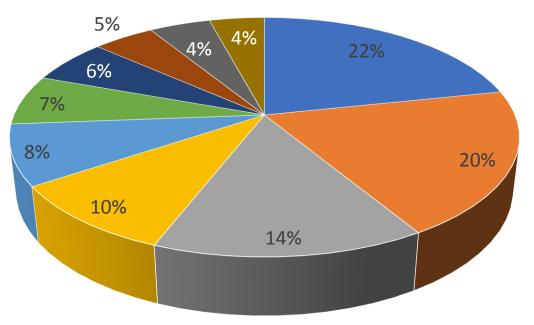


Rank	Zip Code	Visits	%	Rank	Zip Code	Patients	%
1	75495	813	17.24	1	75495	524	16.16
2	75090	640	13.57	2	75090	456	14.06
3	75092	622	13.19	3	75092	428	13.2
4	75020	598	12.68	4	75020	404	12.46
5	76273	315	6.68	5	76273	243	7.49
6	75491	286	6.06	6	75491	201	6.2
7	75021	237	5.02	7	75076	166	5.12
8	75076	233	4.94	8	75021	159	4.9
9	75459	206	4.37	9	75459	145	4.47
10	76271	202	4.28	10	76233	139	4.29



Grayson

#### Top 10 hospitals of Grayson with BH patients in 2016



- Baylor Medical Center at M
- Medical Center of McKinney
- The Heart Hospital Baylor
- Medical Center of Plano
- Medical City Dallas

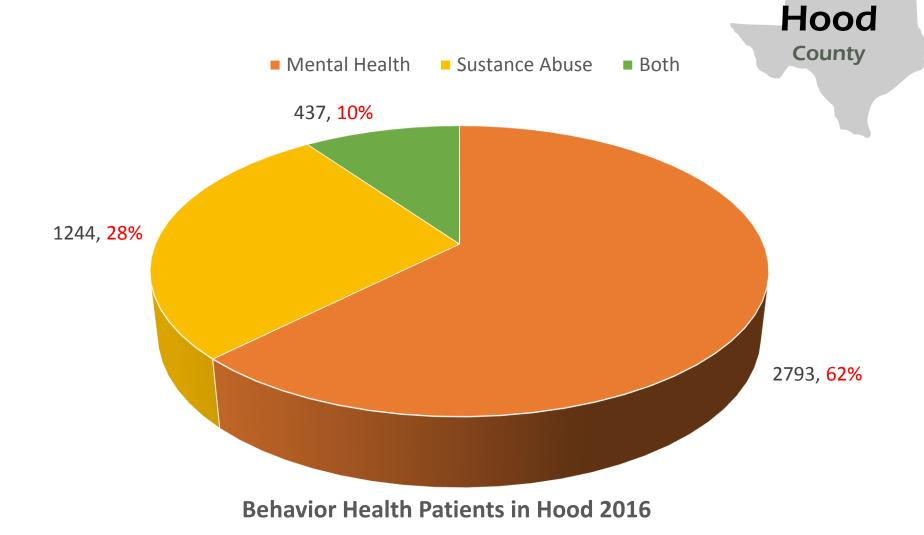
- Texas Health Presbyterian
- UTSW Medical Center Univer
- Childrens Medical Center L
- Baylor University Medical
- Denton Regional Medical Ce

Grayson

# Hood County



#### **Mental Health & Substance Misuse**





www.dfwhcfoundation.org

#### **Mental Health & Substance Misuse**

Characteristics of Patients with Mental Health		Нооа	
or Substance Abuse issues in Hood County 2016		County	
Total Cases (N)	4474		
Charges (Dollars; Mean, Range)	35816		
Gender (N, %)			
Females	2144	47.92	
Males	1979	44.23	
X	351	7.85	
Admission Type (N, %)			
Outpatients	2762	61.73	
Inpatients	1712	38.27	
Discharge Status (N, %)			
Discharged to Home	3611	80.71	
Discharged/Transfer	667	14.91	
Expired	59	1.32	
Left Against Medic	56	1.25	
Hospice	41	0.92	
Still Patient or Expected to Return	25	0.56	
Admitted as an Inpatient	8	0.18	
Unknown	7	0.16	

Top 10 diagnosed diseases after discharge were chest pain, coronary atherosclerosis of native coronary artery, atrial fibrillation, unspecified septicemia, primary localized osteoarthrosis (lower leg), congestive heart failure, urinary tract infection, acute myocardial infarction (sub endocardial infarction, and initial episode of care), obstructive chronic bronchitis with acute exacerbation, and headache.



Race - Ethnicity	Hood County	
American Indian non- Hispanic	1	
Asian non-Hispanic	12	
Black non-Hispanic	28	
Other non-Hispanic	366	
UNKNOWN non-Hispanic		
White non-Hispanic	3,849	
Hispanic	181	
Total	4,256	



Hood

### Hood County

Rank	Zip Code	Visits	%	Rank	Zipe Code	Patients	%
1	76049	1826	40.81	1	76049	1260	40.51
2	76048	1662	37.15	2	76048	1128	36.27
3	XXXXX	353	7.89	3	XXXXX	289	9.29
4	76035	229	5.12	4	76462	149	4.79
5	76462	214	4.78	5	76035	143	4.6
6	76476	152	3.4	6	76476	104	3.34
7	760XX	25	0.56	7	760XX	25	0.8
8	764XX	13	0.29	8	764XX	12	0.39



### **Patient Migration**

#### Top 10 hospitals of Hood with BH patients visits in 2016

4% 9% 11% 12%

- Texas Health Harris Method
- Plaza Medical Center of Fo
- Cook Childrens Health Care
- Texas Health Huguley Hospi
- Baylor University Medical

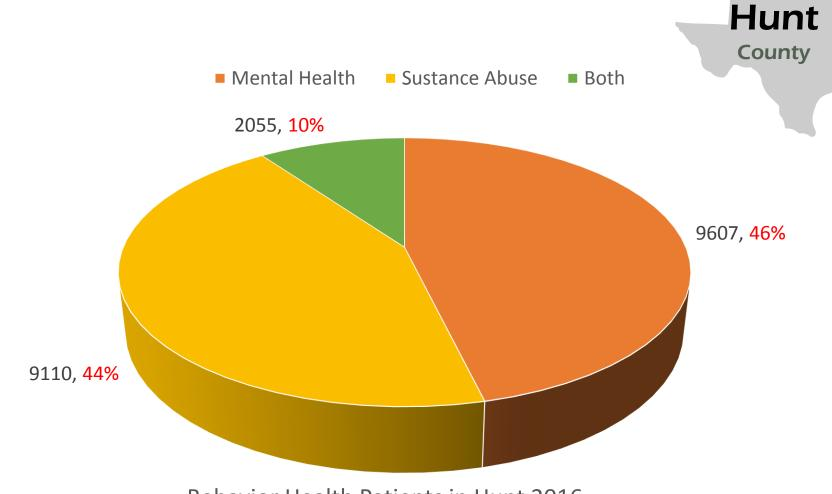
- Baylor All Saints Fort W
- JPS Health Network
- UTSW Medical Center Univer
- Baylor Heart and Vascular
- Texas Health Arlington Mem

Hood

# Hunt County



### **Mental Health & Substance Misuse**



#### Behavior Health Patients in Hunt 2016



Characteristics of Patients with Mental Health or		County
Substance Abuse issues in Hunt County 2016		
Total Cases (N)	20772	
Charges (Dollars; Mean, Range)	15778	
Gender (N, %)		
Females	10837	52.17
Males	8368	40.28
X	1567	7.54
Admission Type (N, %)		
Outpatients	15594	75.07
Inpatients	5178	24.93
Discharge Status (N, %)		
Discharged to Home	17299	83.28
Transferred	2851	13.73
Left Against Medic	283	1.36
Hospice - home	144	0.69
Expired	125	0.60
Still Patient or Expected to Return	43	0.21
Unknown	25	0.12
Admitted as an Inpatient	2	0.01

Top 10 diagnosed diseases after discharge were chest pain, obstructive chronic bronchitis with (acute) exacerbation, acute bronchitis, unspecified septicemia, congestive heart failure, unspecified dental caries, headache, special screening for malignant neoplasms (colon), nausea with vomiting, and coronary atherosclerosis of native coronary artery.



Hunt

### Hunt County

Race - Ethnicity	Hunt County
American Indian non-Hispanic	18
Asian non-Hispanic	22
Black non-Hispanic	2676
Other non-Hispanic	1630
UNKNOWN non-Hispanic	2
White non-Hispanic	16149
Hispanic	268
Total	20497

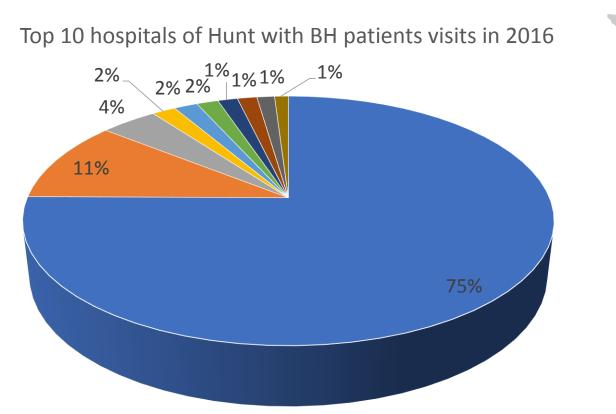


### Hunt County

Rank	Zip Code	Visits	%	Rank	Zip Code	Patients	%
1	75401	6079	31.73	1	75401	3190	29.53
2	75402	4044	21.11	2	75402	2274	21.05
3	75474	3744	19.54	3	75474	2211	20.47
4	75135	1300	6.79	4	75428	732	6.78
5	75428	1183	6.18	5	75135	714	6.61
6	75453	899	4.69	6	75453	510	4.72
7	75423	718	3.75	7	75423	397	3.68
8	75496	530	2.77	8	75496	341	3.16
9	75422	509	2.66	9	75422	312	2.89
10	75403	70	0.37	10	75403	55	0.51



### **Patient Migration**



- Hunt Regional Medical Cent
- Baylor University Medical
- UTSW Medical Center Univer
- Baylor Heart and Vascular
- Medical Center of Plano

- Texas Health Presbyterian
- Lake Pointe Medical Center
- Medical Center of McKinney
- Green Oaks Hospital
- Childrens Medical Center

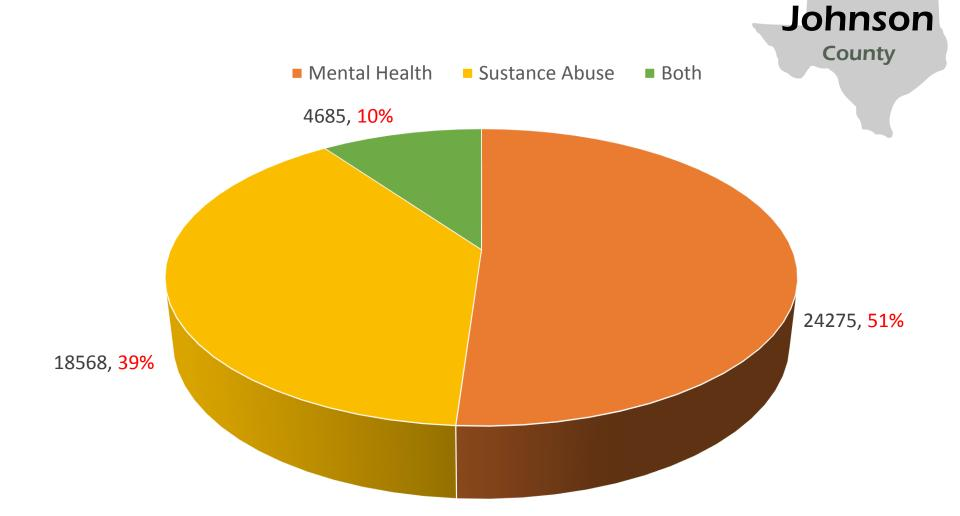


Hunt

# Johnson County



### **Mental Health & Substance Misuse**



Behavior Health Patients in Jonhson 2016



### **Patient Characteristics**

Characteristics of Patients with Mental Health
or Substance Abuse issues in Johnson County 201

Johnson

or Substance Abuse issues in Johnson County 2016	County	
Total Cases (N)	47528	County
Charges (Dollars; Mean, Range)	17242	
Gender (N, %)		
Females	25704	54.08
Males	18303	38.51
x	3521	7.41
Admission Type (N, %)		
Outpatients	37082	78.02
Inpatients	10446	21.98
Discharge Status (N, %)		
Discharged to Home	41064	86.40
Transferred	5045	10.61
Left Against Medic	644	1.35
Hospice	329	0.69
Expired	226	0.48
Still Patient or Expected to Return	104	0.22
Unknown	78	0.16
Admitted as an Inpatient	38	0.08

Top 10 diagnosed diseases after discharge were chest pain, obstructive chronic bronchitis with (acute) exacerbation, acute bronchitis, pneumonia (organism unspecified), unspecified septicemia, headache, urinary tract infection (site not specified), bronchitis (not specified as acute or chronic), nausea with vomiting, and congestive heart failure.



### Johnson

Race - Ethnicity	Johnson County
American Indian non- Hispanic	70
Asian non-Hispanic	267
Black non-Hispanic	1,374
Other non-Hispanic	1,189
unknown non-Hispanic	
White non-Hispanic	48,266
Hispanic	1658
Total	45,766

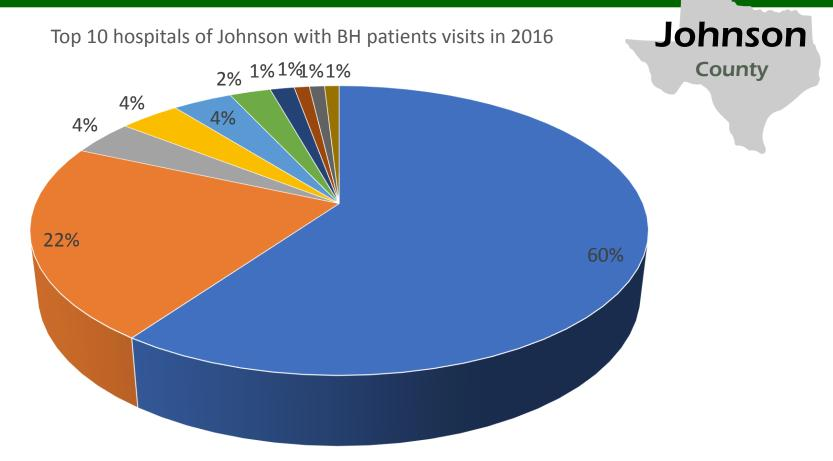


Rank	Zip Code	Visits	%	Rank	Zip Code	Visits	%
1	76028	12137	25.54	1	76028	6724	26.89
2	76033	8823	18.56	2	76033	4318	17.27
3	76031	6195	13.03	3	76031	2975	11.9
4	76058	5797	12.2	4	76058	2951	11.8
5	76009	4645	9.77	5	76009	2558	10.23
6	XXXXX	3529	7.43	6	XXXXX	1892	7.57
7	76059	1476	3.11	7	76084	832	3.33
8	76050	1422	2.99	8	76050	789	3.16
9	76084	1329	2.8	9	76059	750	3
10	76044	1030	2.17	10	76044	541	2.16



Johnson

## **Patient Migration**



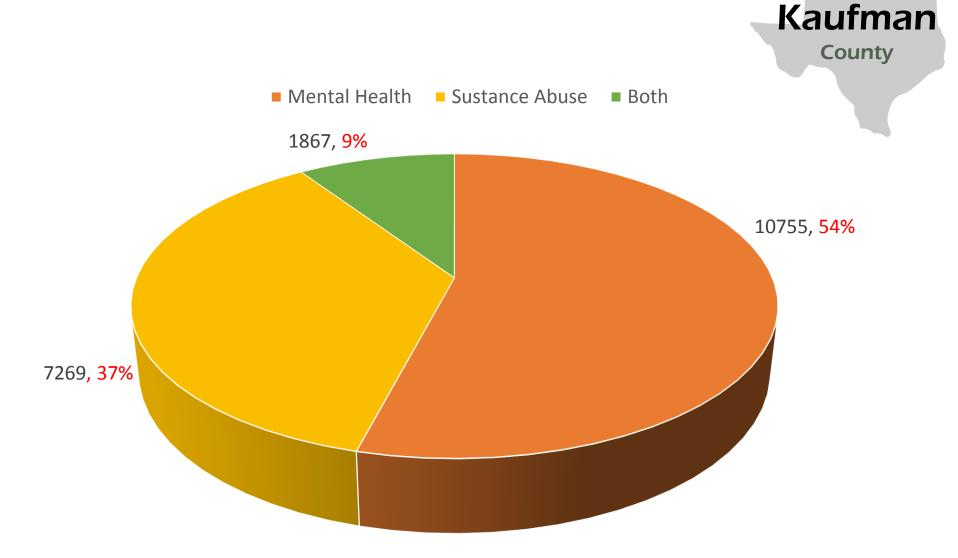
- Texas Health Harris Method
- Plaza Medical Center of Fo
- Methodist Mansfield Medica
- Cook Childrens Health Care
- UTSW Medical Center Univer

- Texas Health Huguley Hospi
- JPS Health Network
- Baylor All Saints Fort W
- Baylor Medical Center at W
- Huguley Surgery Center

## Kaufman County



## Mental Health & Substance Misuse



Behavior Health Visits in Kaufman County 2016



### **Patient Characteristics**

Characteristics of Patients with Mental Health or	Kaufman	
Substance Abuse issues in Kaufman County 2016	i	County
Total Cases (N)	19,891	county
Charges (Dollars; Average Charges )	18,787	
Gender (N, %)		
Females	50,102	48.93
Males	41,955	40.97
X	10,336	10.09
Admission Type (N, %)		
Outpatients	74,811	73.06
Inpatients	27,582	26.94
Discharge Status (N, %)		
Discharged to Home	86,331	84.31
Discharged/Transfer	12,070	11.79
Still Patient or Expected to Return	809	0.79
Unknown	598	0.58
Left Against Medic	1,241	1.21
Expired	639	0.62
Hospice - home	375	0.37
Hospice – medical facility	253	0.25
Admitted as an Inpatient	77	0.08

Top 10 diagnosed diseases after discharge were chest pain, obstructive chronic bronchitis with (acute) exacerbation, congestive heart failure, pneumonia (organism unspecified), coronary atherosclerosis of native coronary artery, unspecified septicemia, bronchitis, unspecified essential hypertension, headache, and urinary tract infection (site not specified).



### **Race- Ethnicity Crosswalk**

Race	Kaufman
American Indian non-Hispanic	17
Asian non-Hispanic	114
Black non-Hispanic	2,030
Other non-Hispanic	2,322
UNKNOWN non-Hispanic	8
White non-Hispanic	14,624
Hispanic	765
Total	19,109

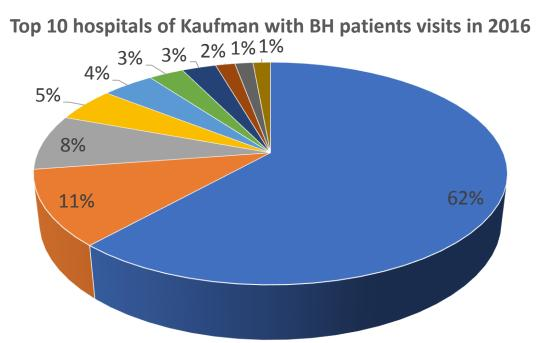




Rank	Zip Code	Visits	%	Rank	Zip Code	Patients	%
1	75142	4,276	23.55	1	75160	2,639	24.27
2	75160	4,252	23.42	2	75142	2,421	22.26
3	75126	3,639	20.04	3	75126	2,263	20.81
4	75143	2,263	12.46	4	75143	1,298	11.94
5	75161	1,179	6.49	5	75161	703	6.46
6	75158	945	5.2	6	75158	550	5.06
7	75114	814	4.48	7	75114	511	4.7
8	75147	684	3.77	8	75147	433	3.98
9	75157	75	0.41	9	75157	36	0.33
10	75118	27	0.15	10	75118	20	0.18



Kaufman



- Texas Health Presbyterian
- Tenet Sunnyvale MC
- Lake Pointe Medical Center
- Childrens Medical Center
- Baylor Heart and Vascular

- Baylor University Medical
- UTSW Medical Center Univer
- Parkland Health & Hospital
- Medical City Dallas
- Children's Pavilion Surger

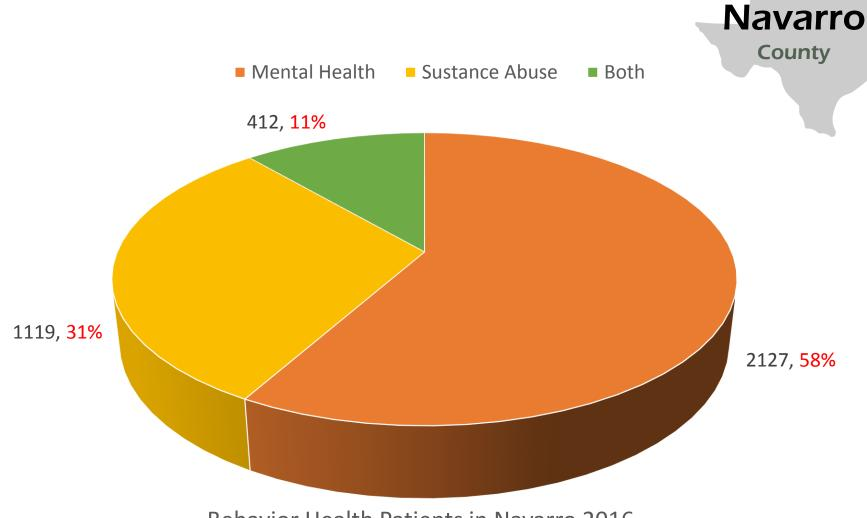


Kaufman

## Navarro County



### **Mental Health & Substance Misuse**



Behavior Health Patients in Navarro 2016



### **Patient Characteristics**

Characteristics of Patients with Mental Health or		County
Substance Abuse issues in Navarro County 2016		
Total Cases (N)	3658	
Charges (Dollars; Mean, Range)	22372	
Gender (N, %)		
Females	1744	47.68
Males	1557	42.56
X	357	9.76
Admission Type (N, %)		
Outpatients	2685	73.40
Inpatients	973	26.60
Discharge Status (N, %)		
Discharged to Home	3058	83.60
Transferred	433	11.84
Still Patient or Expected to Return	71	1.94
Left Against Medic	36	0.98
Expired	27	0.74
Hospice	22	0.60
Unknown	9	0.25
Admitted as an Inpatient	2	0.05

Top 10 diagnosed diseases after discharge were coronary atherosclerosis of native coronary artery, chest pain, unspecified septicemia, anxiety state(unspecified), urinary tract infection (site not specified), acute myocardial infarction (sub endocardial infarction, and initial episode of care), depressive disorder (not elsewhere classified), schizoaffective disorder (unspecified), headache, and unspecified cerebral artery occlusion with cerebral infarction.



Navarro

### Navarro

Race - Ethnicity	Navarro County
American Indian non- Hispanic	3
Asian non-Hispanic	6
Black non-Hispanic	512
Other non-Hispanic	827
UNKNOWN non-Hispanic	
White non-Hispanic	1,936
Hispanic	365
Total	3,284



Rank	Zip Code	Visits	%	Rank	Zip Code	Patients	%
1	75110	1703	46.56	1	75110	1164	46.73
2	XXXXX	357	9.76	2	XXXXX	245	9.84
3	75155	343	9.38	3	75155	211	8.47
4	75109	316	8.64	4	75109	192	7.71
5	75144	226	6.18	5	75144	139	5.58
6	76626	120	3.28	6	76626	97	3.89
7	76641	118	3.23	7	766XX	80	3.21
8	766XX	100	2.73	8	76641	79	3.17
9	75102	73	2	9	75102	59	2.37
10	76679	59	1.61	10	751XX	43	1.73

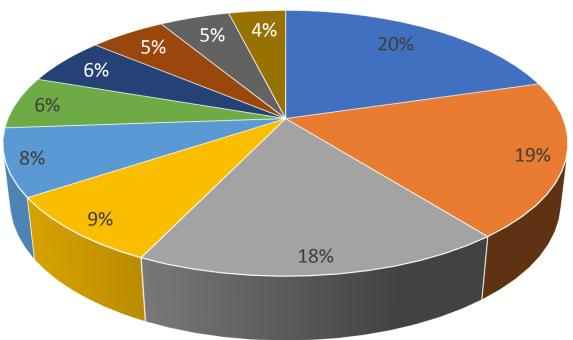


Navarro

### Top 10 hospitals of Navarro BH patients visits in 2016

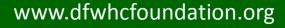
County

Navarro



- Ennis Regional Medical Cen
- Baylor University Medical
- UTSW Medical Center Univer
- Parkland Health & Hospital
- Children's Pavilion Surger

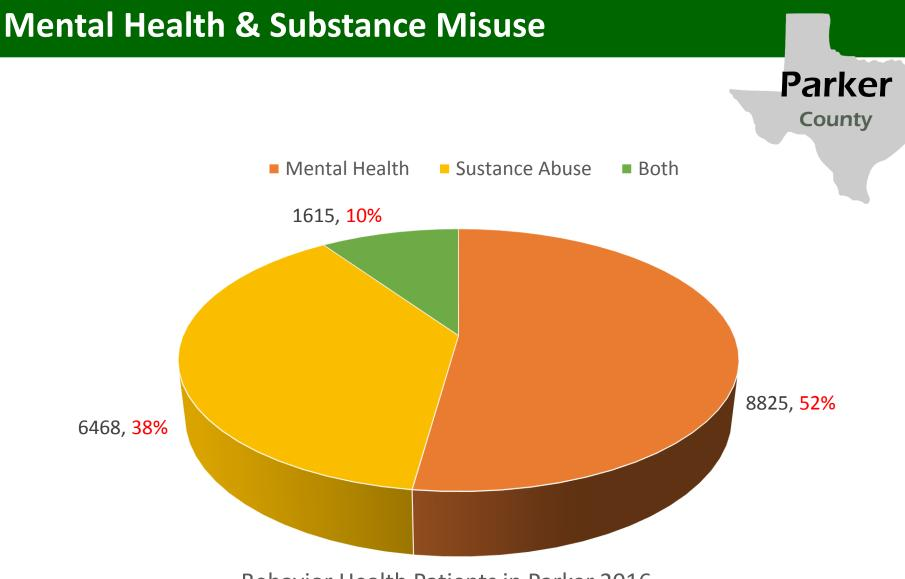
- Baylor Medical Center at W
- Baylor Heart and Vascular
- Green Oaks Hospital
- Childrens Medical Center
- Texas Health Presbyterian





# Parker County





Behavior Health Patients in Parker 2016



### **Patient Characteristics**

Characteristics of Patients with Mental Health		Parker
or Substance Abuse issues in Parker County 2016		County
Total Cases (N)	16908	
Charges (Dollars; Mean, Range)	21774	
Gender (N, %)		
Females	8590	50.80
Males	7168	42.39
X	1148	6.79
Unknown	2	0.01
Admission Type (N, %)		
Outpatients	12702	75.12
Inpatients	4206	24.88
Discharge Status (N, %)		
Discharged to Home	14590	86.29
Transferred	1800	10.65
Left Against Medic	212	1.25
Hospice	121	0.72
Expired	102	0.60
Still Patient or Expected to Return	46	0.27
Unknown	30	0.18
Admitted as an Inpatient	7	0.04

Top 10 diagnosed diseases after discharge were chest pain, obstructive chronic bronchitis with (acute) exacerbation, coronary atherosclerosis of native coronary artery, urinary tract infection (site not specified), unspecified septicemia, pneumonia (organism unspecified), headache, lumbago, nausea with vomiting, and abdominal pain (unspecified site).



Parker

Race - Ethnicity	Parker County
American Indian non- Hispanic	52
Asian non-Hispanic	64
Black non-Hispanic	203
Other non-Hispanic	905
UNKNOWN non-Hispanic	
White non-Hispanic	15,174
Hispanic	406
Total	16,398

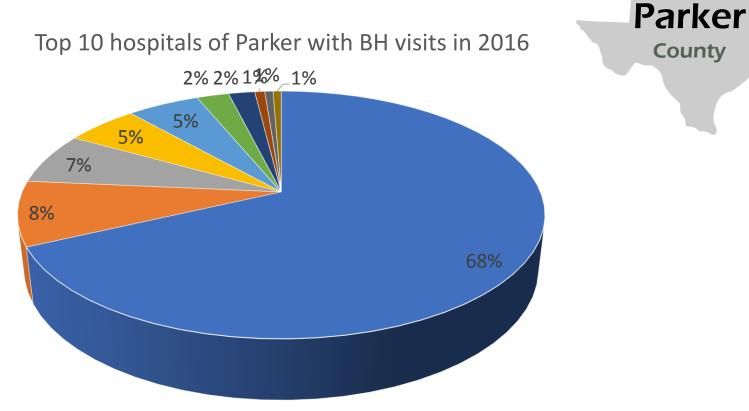


Rank	Zip Code	Visits	%	Rank	Zip Code	Patients	%
1	76082	5160	30.52	1	76082	2796	27.4
2	76087	2924	17.29	2	76087	1814	17.78
3	76086	2366	13.99	3	76086	1426	13.97
4	76008	1697	10.04	4	76008	1059	10.38
5	76085	1641	9.71	5	76085	968	9.49
6	XXXXX	1157	6.84	6	XXXXX	867	8.5
7	76088	984	5.82	7	76088	641	6.28
8	76487	369	2.18	8	76487	235	2.3
9	76066	335	1.98	9	76066	203	1.99
10	76098	144	0.85	10	76098	104	1.02



www.dfwhcfoundation.org

Parker



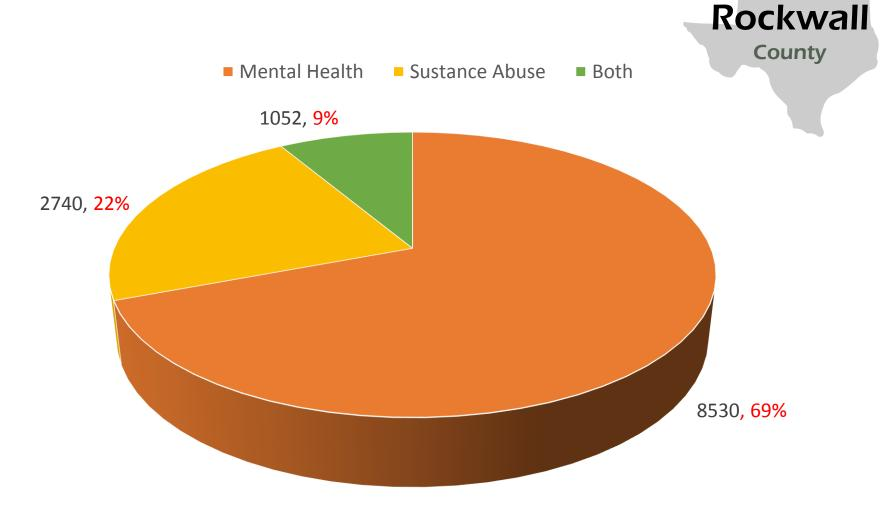
- Texas Health Harris Method
- Baylor All Saints Fort W
- Plaza Medical Center of Fo
- UTSW Medical Center Univer
- Baylor Heart and Vascular

- Wise Regional Health Syste
- JPS Health Network
- Cook Childrens Health Care
- Texas Health Huguley Hospi
- Texas Health Presbyterian

# **Rockwall County**



### **Mental Health & Substance Misuse**



Behavior Health Patients in Rockwall County 2016



### **Mental Health & Substance Misuse**

Characteristics of Patients with Mental Health or Substance Abuse issues in Rockwall County 2016			Rockwall County	
Total Cases (N)	12322			
Charges (Dollars; Mean, Range)	19273			
Gender (N, %)				
Females	6530	52.99		
Males	4799	38.95		
X	993	8.06		
Admission Type (N, %)				
Outpatients	9253	75.09		
Inpatients	3069	24.91		
Discharge Status (N, %)				
Discharged to Home	10255	83.23		
Transferred	1676	13.60		
Left Against Medic	119	0.97		
Still Patient or Expected to Return	90	0.73		
Hospice	78	0.63		
Expired	75	0.61		
Unknown	26	0.21		
Admitted as an Inpatient	3	0.02		

Top 10 diagnosed diseases after discharge were chest pain, special screening for malignant neoplasms (colon), pneumonia (organism unspecified), congestive heart failure (unspecified), unspecified essential hypertension, obstructive chronic bronchitis with (acute) exacerbation, other developmental speech or language disorder, unspecified septicemia, coronary atherosclerosis of native coronary artery, and urinary tract infection (site not specified).



Race - Ethnicity	Rockwall County		
American Indian non-Hispanic	2		
Asian non-Hispanic	56		
Black non-Hispanic	424		
Other non-Hispanic	5,202		
UNKNOWN non-Hispanic	3		
White non-Hispanic	6,134		
Hispanic	495		
Total	11,821		

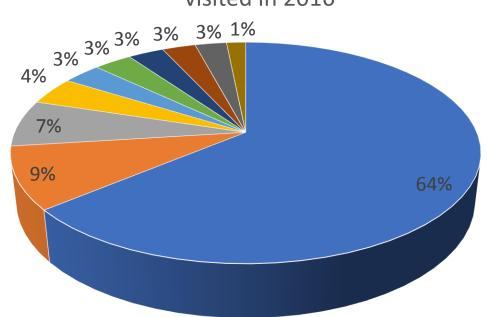
DFWHC FOUNDAT ON Rockwall

#### Rockwall

Rank	Zip Code	Visits	%	Rank	Zip Code	Patients	%
1	75087	4157	33.74	1	75087	2537	33.05
2	75032	3809	30.91	2	75032	2304	30.01
3	75189	3287	26.68	3	75189	2040	26.57
4	XXXXX	993	8.06	4	XXXXX	738	9.61
5	75132	59	0.48	5	75132	43	0.56
6	751XX	175	0.14	6	751XX	15	0.2



Top 10 hospitals of Rockwall patients with behavioral issues visited in 2016



- Texas Health Presbyterian
- Baylor University Medical
- Our Childrens House
- Childrens Medical Center
- Parkland Health & Hospital

- Lake Pointe Medical Center
- UTSW Medical Center Univer
- Hunt Regional Medical Cent
- Baylor Medical Center at G
- Medical City Dallas

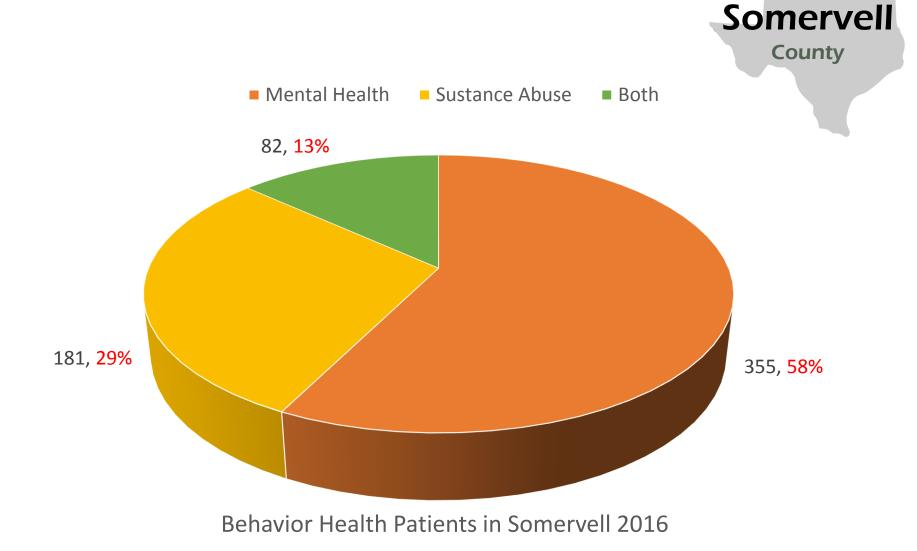


Rockwall

# Somervell County



#### **Mental Health & Substance Misuse**



#### **Patient Characteristics**

Characteristics of Patients with Mental Health		Somerveil
or Substance Abuse issues in Somervell County 2016		County
Total Cases (N)	618	
Charges (Dollars; Mean, Range)	34978	
Gender (N, %)		
Females	300	48.54
Males	260	42.07
X	58	9.39
Admission Type (N, %)		
Outpatients	362	58.58
Inpatients	256	41.42
Discharge Status (N, %)		
Discharged to Home	485	78.48
Discharged/Transfer	113	18.28
Still Patient or Expected to Return	5	0.81
Hospice	5	0.81
Left Against Medic	5	0.81
Expired	4	0.65
Unknown	1	0.16

Top 10 diagnosed diseases after discharge were chest pain, acute myocardial infarction (sub endocardial infarction and initial episode of care), primary localized osteoarthrosis (lower leg), congestive heart failure (unspecified), coronary atherosclerosis of native coronary artery, unspecified septicemia, urinary tract infection (site not specified), atrial fibrillation, obstructive chronic bronchitis with (acute) exacerbation, and hypertensive heart and chronic kidney disease (unspecified, with heart failure and with chronic kidney).



**Comor** (ol

#### **Race-Ethnicity Crosswalk**

Race - Ethnicity	Somervell County			
American Indian non-Hispanic				
Asian non-Hispanic	1			
Black non-Hispanic	8			
Other non-Hispanic	42			
UNKNOWN non-Hispanic				
unknown				
White non-Hispanic	544			
Hispanic	18			
Total	595			



Somervell

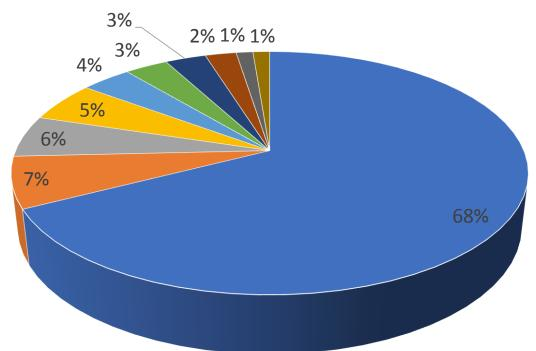
So	mer	vell
	Count	ty

Rank	Zip Code	Visits	%	Rank	Zip Code	Patients	%
1	76043	461	74.6	1	76043	305	70.6
2	760XX	74	11.97	2	760XX	53	12.27
3	xxxxx	59	9.55	3	xxxxx	51	11.81
4	76077	15	2.43	4	76077	14	3.24
5	76070	9	1.46	5	76070	9	2.08



#### Somervell

Top 10 hospitals of Somervell with BH patients visits in 2016 County



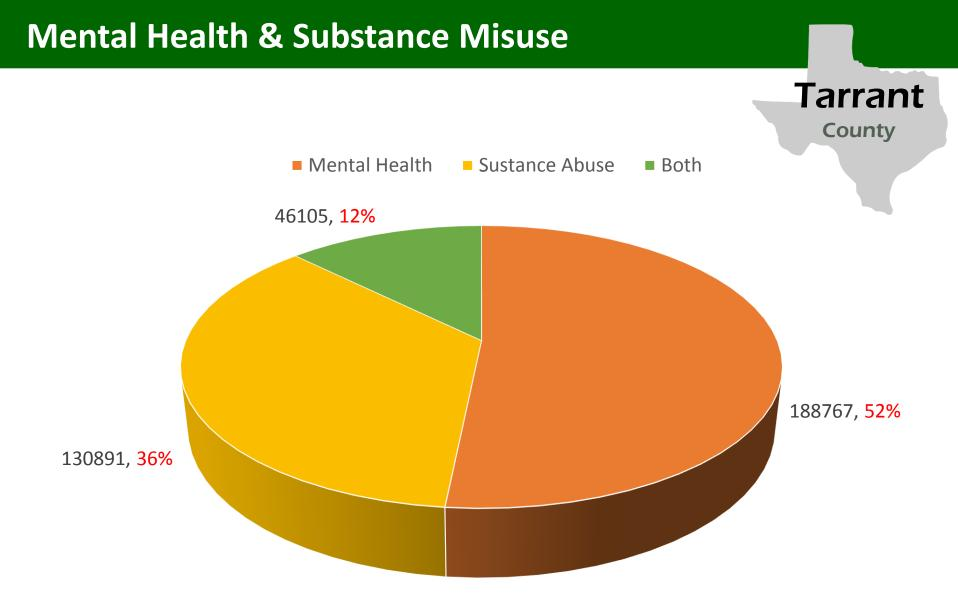
- Texas Health Harris Method
- Plaza Medical Center of Fo
- UTSW Medical Center Univer
- JPS Health Network
- Baylor Heart and Vascular

- Baylor All Saints Fort W
- Texas Health Huguley Hospi
- Baylor University Medical
- Cook Childrens Health Care
- Texas Health Arlington Mem



## **Tarrant County**





Behavior Health Visits in Tarrant County 2016



#### **Patient Characteristics**

Total Cases (N)365,763Charges (Dollars; Average Charges Filed)17,953Gender (N, %)CountyFemales50,10248.93Males41,95540.97X10,33610.09Admission Type (N, %)74,81173.06Outpatients74,81173.06Inpatients27,58226.94Discharge to Home86,33184.31Discharged to Home86,33184.31Oitpatient or Expected to Return8090.79Unknown5980.58Left Against Medic1,2411.21Fayired6390.62Hospice - home3750.37Hospice - home3750.37Admitted as an Inpatient770.08	Characteristics of Patients with Mental Health or Substance Abuse	issues in Tarrant County 2016	<b>Tarrant</b>
Charges (Joilars; Average Charges Filed) 17,953   Gender (N, %) 50,102 48.93 <i>Females</i> 50,102 48.93 <i>Males</i> 41,955 40.97   X 10,336 10.09   Admission Type (N, %) 74,811 73.06 <i>Outpatients</i> 74,811 73.06 <i>Inpatients</i> 27,582 26.94   Discharge Status (N, %) 21 21 <i>Discharged to Home</i> 86,331 84.31 <i>Discharged to Home</i> 86,331 84.31 <i>Discharged to Return</i> 809 0.79 <i>Unknown</i> 598 0.58 <i>Left Against Medic</i> 1,241 1.21 <i>Expired</i> 639 0.62 <i>Hospice - home</i> 375 0.37	Total Cases (N)	365,763	
Females50,10248.93Males41,95540.97X10,33610.09Admission Type (N, %)73.06Inpatients73.08Inpatients27,58226.94Discharge Status (N, %)12.07011.79Still Patient or Expected to Return86,33184.31Jischarged Transfer12.07011.79Still Patient or Expected to Return8090.79Unknown5980.58Left Against Medic1,2411.21Ispice - home3750.37Hospice - medical facility2530.25	Charges (Dollars; Average Charges Filed)	17,953	County
Males 41,955 40.97   X 10,336 10.09   Admission Type (N, %)     Outpatients 74,811 73.06   Inpatients 27,582 26.94   Discharged to Home 86,331 84.31   Discharged/Transfer 12,070 11.79   Still Patient or Expected to Return 809 0.79   Unknown 598 0.58   Left Against Medic 1,241 1.21   Fxpired 639 0.62   Hospice - home 375 0.37   Hospice - medical facility 253 0.25	Gender (N, %)		
X10,33610.09Admission Type (N, %)74,81173.06Outpatients74,81173.06Inpatients27,58226.94Discharged to Home86,33184.31Discharged/Transfer12,07011.79Still Patient or Expected to Return8090.79Unknown5980.58Left Against Medic1,2411.21Fapiered6390.62Hospice - home3750.37Hospice - medical facility2530.25	Females	50,102	48.93
Admission Type (N, %) 74,811 73.06   Outpatients 77,821 73.06   Inpatients 27,582 26.94   Discharge Status (N, %) 86,331 84.31   Discharged to Home 86,331 84.31   Scharged/Transfer 12,070 11.79   Still Patient or Expected to Return 809 0.79   Unknown 598 0.58   Left Against Medic 1,241 1.21   Expired 639 0.62   Hospice - home 375 0.37   Hospice - medical facility 253 0.25	Males	41,955	40.97
Outpatients74,81173.06Inpatients27,58226.94Discharge Status (N,%)Discharged to Home86,33184.31Oischarged/Transfer12,07011.79Still Patient or Expected to Return8090.79Unknown5980.58Left Against Medic1,2411.21Expired6390.62Hospice - home3750.37Hospice - medical facility2530.25	X	10,336	10.09
Inpatients27,58226.94Discharge Status (N, %)Discharged to Home86,33184.31Discharged/Transfer12,07011.79Still Patient or Expected to Return8090.79Unknown5980.58Left Against Medic1,2411.21Expired6390.62Hospice - home3750.37Hospice - medical facility2530.25	Admission Type (N, %)		
Discharge Status (N, %)Discharged to Home86,33184.31Discharged/Transfer12,07011.79Still Patient or Expected to Return8090.79Unknown5980.58Left Against Medic1,2411.21Expired6390.62Hospice - home3750.37Hospice - medical facility2530.25	Outpatients	74,811	73.06
Discharged to Home86,33184.31Discharged/Transfer12,07011.79Still Patient or Expected to Return8090.79Unknown5980.58Left Against Medic1,2411.21Expired6390.62Hospice - home3750.37Hospice - medical facility2530.25	Inpatients	27,582	26.94
Discharged/Transfer12,07011.79Still Patient or Expected to Return8090.79Unknown5980.58Left Against Medic1,2411.21Expired6390.62Hospice - home3750.37Hospice - medical facility2530.25	Discharge Status (N, %)		
Still Patient or Expected to Return8090.79Unknown5980.58Left Against Medic1,2411.21Expired6390.62Hospice - home3750.37Hospice - medical facility2530.25	Discharged to Home	86,331	84.31
Unknown5980.58Left Against Medic1,2411.21Expired6390.62Hospice - home3750.37Hospice - medical facility2530.25	Discharged/Transfer	12,070	11.79
Left Against Medic1,2411.21Expired6390.62Hospice - home3750.37Hospice - medical facility2530.25	Still Patient or Expected to Return	809	0.79
Expired 639 0.62   Hospice - home 375 0.37   Hospice - medical facility 253 0.25	Unknown	598	0.58
Hospice - home3750.37Hospice - medical facility2530.25	Left Against Medic	1,241	1.21
Hospice – medical facility 253 0.25	Expired	639	0.62
	Hospice - home	375	0.37
Admitted as an Inpatient770.08	Hospice – medical facility	253	0.25
	Admitted as an Inpatient	77	0.08

Top 10 diagnosed diseases after discharge were chest pain, urinary tract infection (site not specified), headache, unspecified septicemia, obstructive chronic bronchitis with (acute) exacerbation, unspecified essential hypertension, congestive heart failure (unspecified), pneumonia (organism unspecified), abdominal pain (unspecified site), and nausea with vomiting.



#### Tarrant

Race - Ethnicity	Tarrant
American Indian non-Hispanic	536
Asian non-Hispanic	5,877
Black non-Hispanic	83,582
Other non-Hispanic	18,512
UNKNOWN non-Hispanic	8
White non-Hispanic	217,454
Hispanic	38,390
Total	325,970



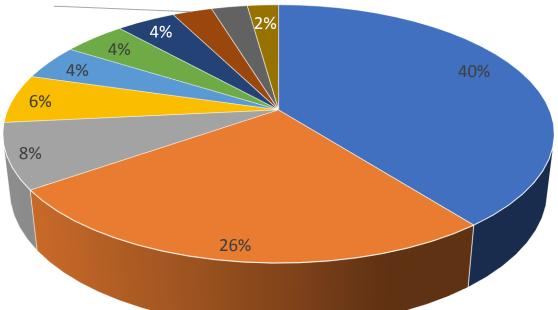
#### **Top 10 Zip Codes**

#### Tarrant

Rank	Zip Code	Visits	%	Rank	Zip Code	Patients	%
1	XXXXX	39,884	10.9	1	XXXXX	24,598	11.95
2	76119	13,640	3.73	2	76119	6,859	3.33
3	76116	13,058	3.57	3	76116	6,742	3.28
4	76112	12,165	3.33	4	76112	6,341	3.08
5	76133	11,243	3.07	5	76133	6,074	2.95
6	76108	9,464	2.59	6	76108	5,067	2.46
7	76020	9,348	2.56	7	76020	4,757	2.31
8	76104	8,879	2.43	8	76010	4,629	2.25
9	76010	8,054	2.2	9	76179	4,356	2.12
10	76105	7,564	2.07	10	76104	4,289	2.08



#### Top 10 hospitals with BH patients visits in 2016



- Texas Health Harris Method
- Texas Health Arlington Mem
- Baylor Regional Medical Ce
- Medical Center of Arlingto
- Methodist Mansfield Medica

- JPS Health Network
- Baylor All Saints Fort W
- North Hills Hospital
- Plaza Medical Center of Fo
- Cook Childrens Health Care



Tarrant

# Wise County



## **Mental Health & Substance Misuse** Wise County Both Mental Health Sustance Abuse 1784, 11% 7682, 50% 5972, **39%**

Behavior Health Patients in Wise 2016



#### **Patient Characteristics**

Characteristics of Patients with Mental Health or	_	Wise
Substance Abuse issues in Wise County 2016		County
Total Cases (N)	15438	County
Charges (Dollars; Mean, Range)	17040	
Gender (N, %)		
Females	7718	49.99
Males	6905	44.73
X	815	5.28
Admission Type (N, %)		
Outpatients	12079	78.24
Inpatients	3359	21.76
Discharge Status (N, %)		
Discharged to Home	13294	86.11
Discharged/Transfer	1634	10.58
Left Against Medic	187	1.21
Expired	130	0.84
Hospice	116	0.75
Unknown	49	0.32
Still Patient or Expected to Return	26	0.17
Admitted as an Inpatient	2	0.01

Top 10 diagnosed diseases after discharge were chest pain, urinary tract infection (site not specified), unspecified septicemia, disruption of external operation (surgical) wound, special screening for malignant neoplasms (colon), coronary atherosclerosis of native coronary artery, obstructive chronic bronchitis with (acute) exacerbation, diabetes with other specified manifestations (type II or unspecified type, not stated as uncontrol), lumbago, and congestive heart failure (unspecified).



#### **Race-Ethnicity Crosswalk**

Race - Ethnicity	Wise County
American Indian non- Hispanic	18
	28
Asian non-Hispanic	133
Black non-Hispanic	1,352
Other non-Hispanic	
UNKNOWN non-Hispanic	
White non-Hispanic	13,104
Hispanic	777
Total	14,635

Wise County

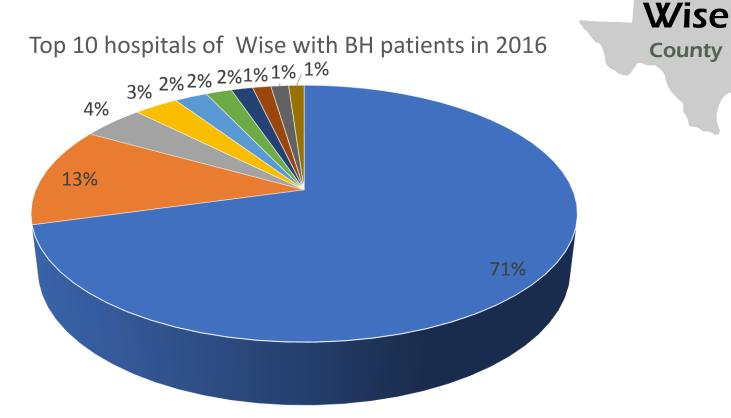


Rank	Zip Code	Visits	%	Rank	Zip Code	Patients	%	
1	76234	3610	24.85	1	76234	1924	24.91	
2	76426	2753	18.95	2	76426	1452	18.8	
3	76078	2101	14.46	3	76078	1084	14.03	
4	76023	1913	13.17	4	76023	1037	13.43	
5	76073	1227	8.44	5	76073	713	9.23	
6	76431	1066	7.34	6	76431	544	7.04	
7	76071	979	6.74	7	76071	509	6.59	
8	76225	816	5.62	8	76225	432	5.59	
9	76267	56	0.39	9	76267	22	0.28	



www.dfwhcfoundation.org

Wise



- Wise Regional Health Syste
- PARKWAY SURGICAL AND CARDI
- JPS Health Network
- UTSW Medical Center Univer
- Denton Regional Medical Ce

- Texas Health Harris Method
- Texas Health Presbyterian
- Baylor Regional Medical Ce
- Baylor All Saints Fort W
- Medical Center Alliance



## THANKS



### "Together we can make a difference"



## Citation and Copyright

<u>Recommended Citation</u>: Behavioral Health Community Needs Assessment of 16 North Texas Counties. Published by the North Texas Community Health Collaborative (CHC) at the Dallas-Fort Worth Hospital Council Research and Education Foundation. January 2018.

<u>Copyright</u>: These findings are published by CHC- DFWHC Research and Education Foundation. All publication and reproduction rights are reserved by the CHC-DFWHC Research and Education Foundation. Any kind of commercial use, reproduction, distribution, selling or licensing copies, posting to personal, institutional or third party websites without CHC-DFWHC Research and Education Foundation's permission is strictly prohibited. Authors express no conflict of interest.

<u>Contact</u>: Dr. Sushma Sharma (<u>ssharma@dfwhcfoundation.org</u>) for any questions related to this research.

